DISTRICT OF COLUMBIA WATER AND SEWER AUTHORITY (DC Water)



LINEAR CAD MANUAL APPENDIX K

April 2023

THIS PAGE IS INTENTIONALLY LEFT BLANK

AUTHORIZATION FORM

		Water and Sewer CAD Manual LOG OF REVISIONS
Revision Number	Date	Brief Description of Revision
1	April 2023	This is a significant rewrite superseding previous CAD manuals for linear water and sewer work.

THIS PAGE IS INTENTIONALLY LEFT BLANK

TABLE OF CONTENTS

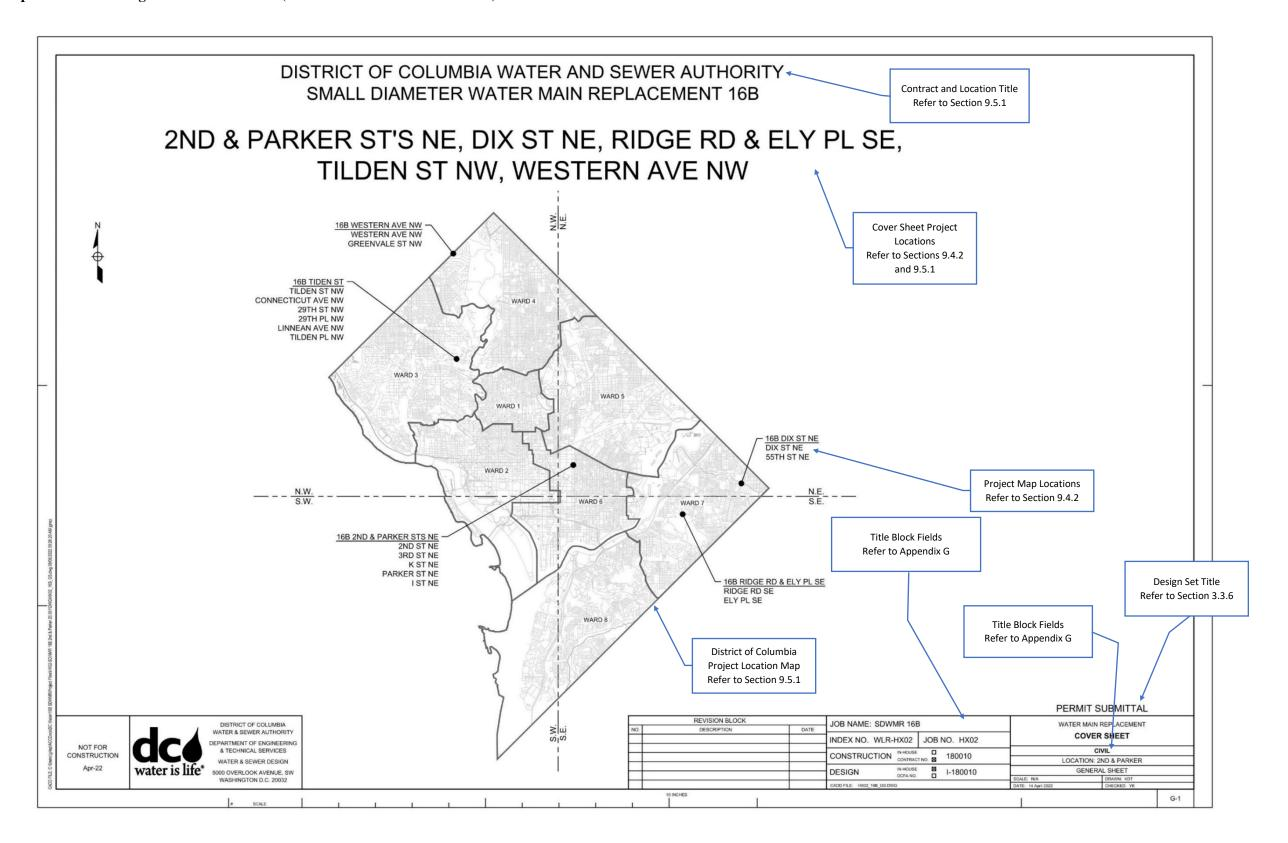
Table of Contents

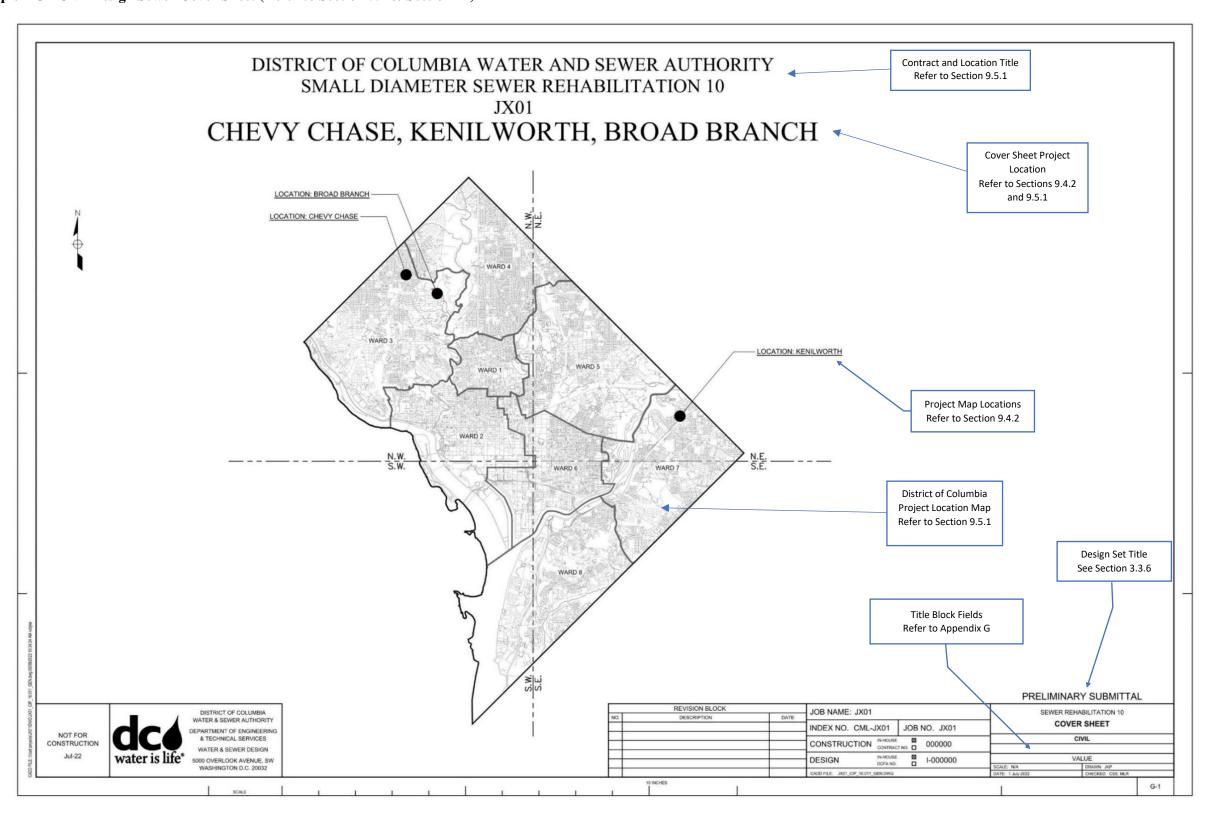
TABLE OF CONTENTS	3
Appendix K	5
Example – G - Civil Design Water Cover Sheet (Refer to Section 5.2 & Section 10)	6
Example – G - Civil Design Sewer Cover Sheet (Refer to Section 5.2 & Section 11)	7
Example – GTA - Traffic Control Plan Cover Sheet (Refer to Section 5.2 & Section 14)	8
Example – GE - Erosion & Sediment Control Cover Sheet (Refer to Section 5.2 & Section 13)	9
Example – G - Civil Water Location Map Sheet (Refer to Section 5.3 & Section 10)1	0
Example -G - Civil Sewer Location Map Sheet (Refer to Section 5.3 & Section 11)1	1
Example – GTA - Traffic Control Phasing/ Location Map Sheet (Refer to Section 5.3 & Section 14) 1	2
Example – G – Record Drawing Location Map Sheet (Refer to Section 5.3)1	3
Example– G - Civil Water, Sewer & Record Drawings Legend Sheet(s) (Section 5.4)1	4
Example – GTA - Traffic Control Legend & Notes Sheet (Refer to Section 5.4)1	5
Example – GE - Erosion & Sedimnet Control Legend & Tree Protection Sheet (Refer to Section 5.4 & Section 13)	6
Example – G – Civil Water, Sewer, Record Drawing, Erosion & Sediment Control & Traffic Control Abbreveations Sheet (Refer to Section 5.5)	7
Example - G – Water Fittings Key Notes Sheet (Refer to Section 5.6 & Section 10)1	8
Example - G – Sewer Rehabilitation Key Notes & Rehabilitation Methods Detail Sheet (Refer to Section 5.9 & Section 11.9.4)	
Example - G - Civil Water & Sewer Standard Details Sheets (Refer to Section 5.7)2	0
Example -G - Civil Sewer Rehabilitation Lateral Table(s) Sheet(s) (Refer to Section 11.9.6)2	1
Example - GE - Sediment & Erosion Control Standard(s) Detail(s) Sheet (Refer to Section 5.7)2	2
Example – C - Individual Civil Water and Record Drawing Project Index Sheet (Refer to Section 5.8)2	3
Example – C - Individual Civil Sewer Project Index Sheet (Refer to Section 5.8)2	4
Example – C - Individual Civil Sewer Project Location Sheet (Refer to Section 11.9.5)2	5
Example – V - Sheet – Base Mapping and Exsiting Conditions Sheet (Refer to Section 7 & Section 10) 2	6
Example - VC – Survey Control Sheet 1 (Refer to Section 10)2	7
Example - VC – Survey Control Sheet 2 (Refer to Section 10)2	8
Example - C – Civil Water Design Sheet (Refer to Section 11)2	9
Example – S – Civil Sewer Rehabilitation Sheet (Refer to Section 12)3	0
Example – S – Civil Sewer Rehabilitation Sheet (Refer to Section 12.9.4)3	1
Example - SRP - Surface Restoration Sheet (Refer to Section 13)3	2

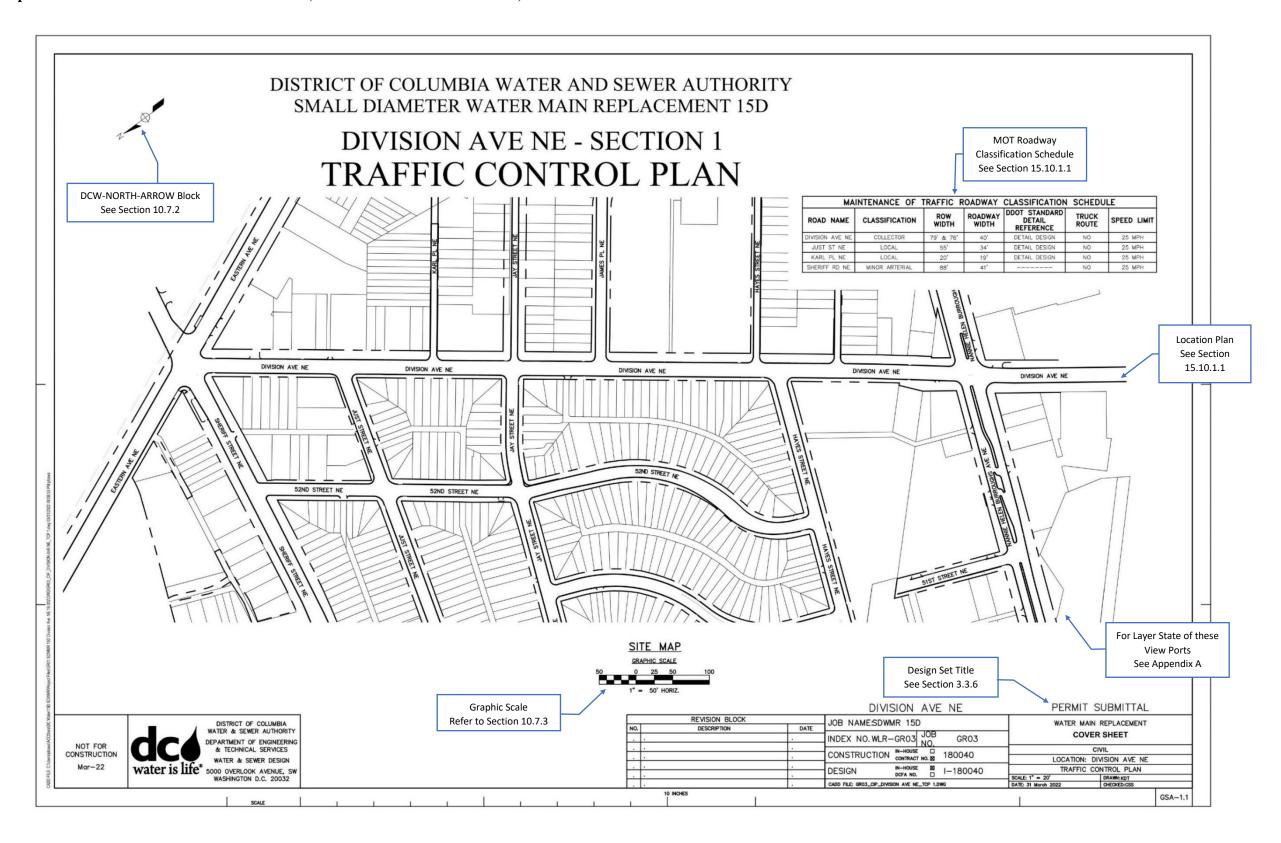
Example - ES - Erosion and Sediment Control Sheet (Refer to Section 14)	33
Example - TCPA – Traffic Control Plan Sheet (Refer to Section 15)	34
Example - R – Reocrd Drawing Plan Sheet (Refer to Section 10.9.2, Section 10.11.1, Section 11.9.2, Section 11.11.2)	
Example – CD – 5 Scale Civil Water Drawing Detail Sheet (Refer to Section 11.9.3)	36
Example $-$ RD $-$ 5 Scale Record Drawing Detail Sheet (Refer to Section 10.9.3 & Section 10.11.1)	37
Example - SPR – 20 Scale Sewer Point Repair Sheet (Refer to Section 11.9.3)	38
example - CT - Fire Hydrant Tag and Valve Tag Sheet (Refer to Sections 10.17.3 & 10.17.4)	39
Example - CT - Water Service Table Sheet (Refer to Section 10.20.3)	40
Example – RD – Record Drawing Profile Sheet (Refer to Section 10.9.4)	41
Example - WPR – Water Profile Sheet(s) (Refer to Section 10.9.4 & Section 10.13)	42

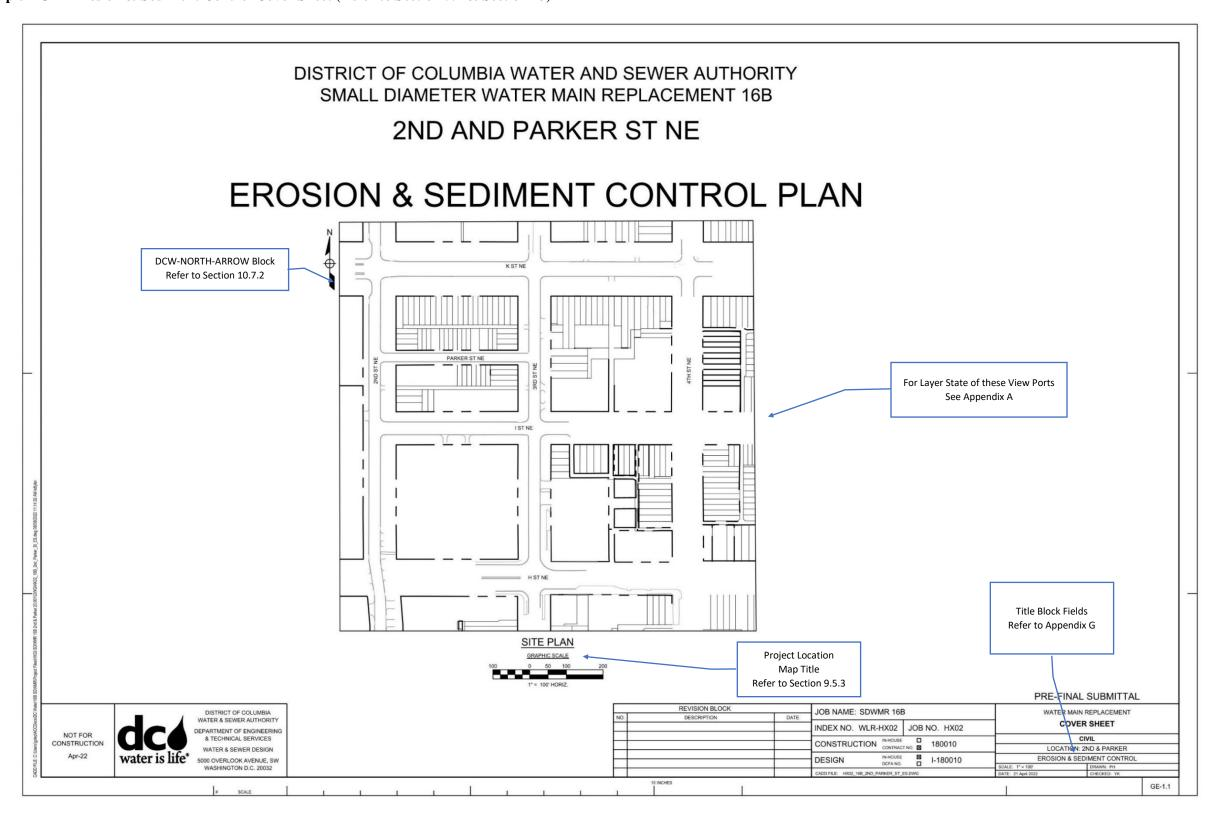
Appendix K

Sample Plans

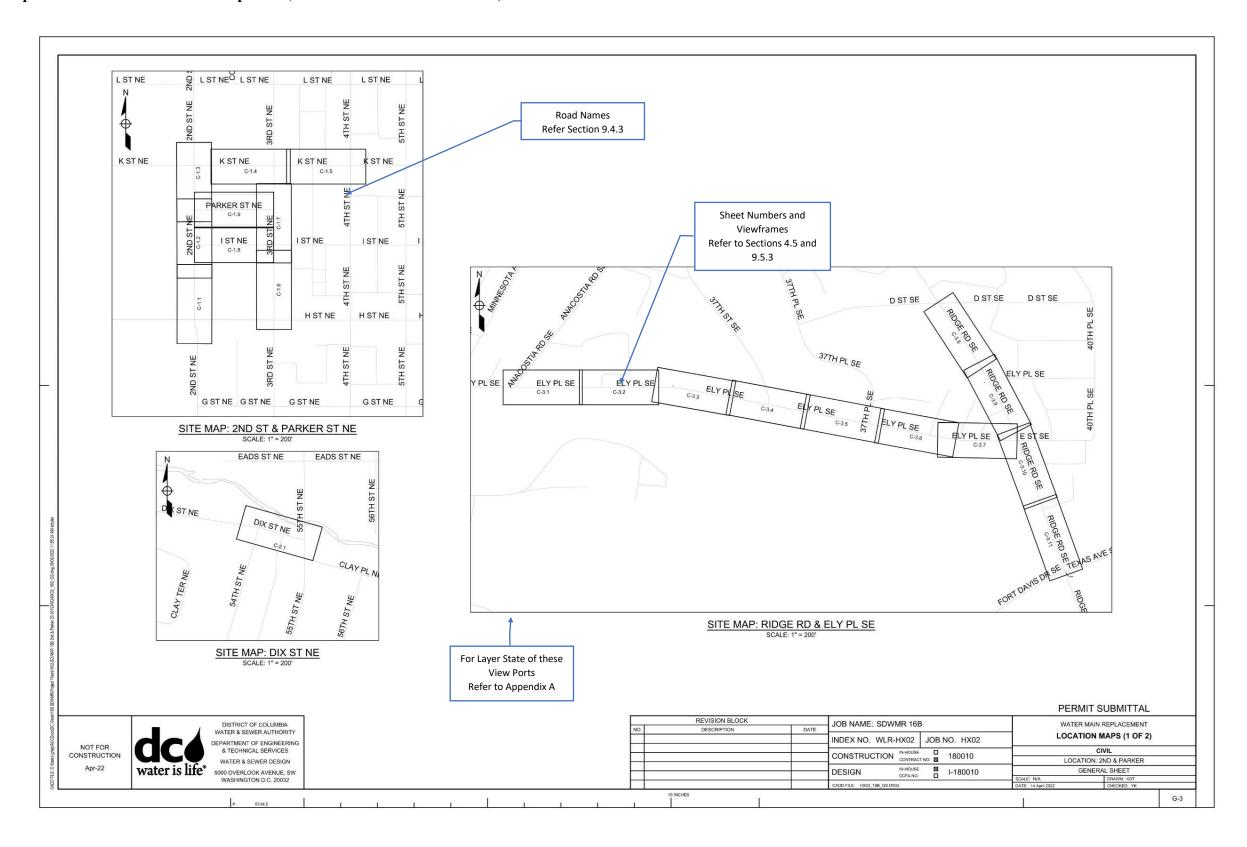


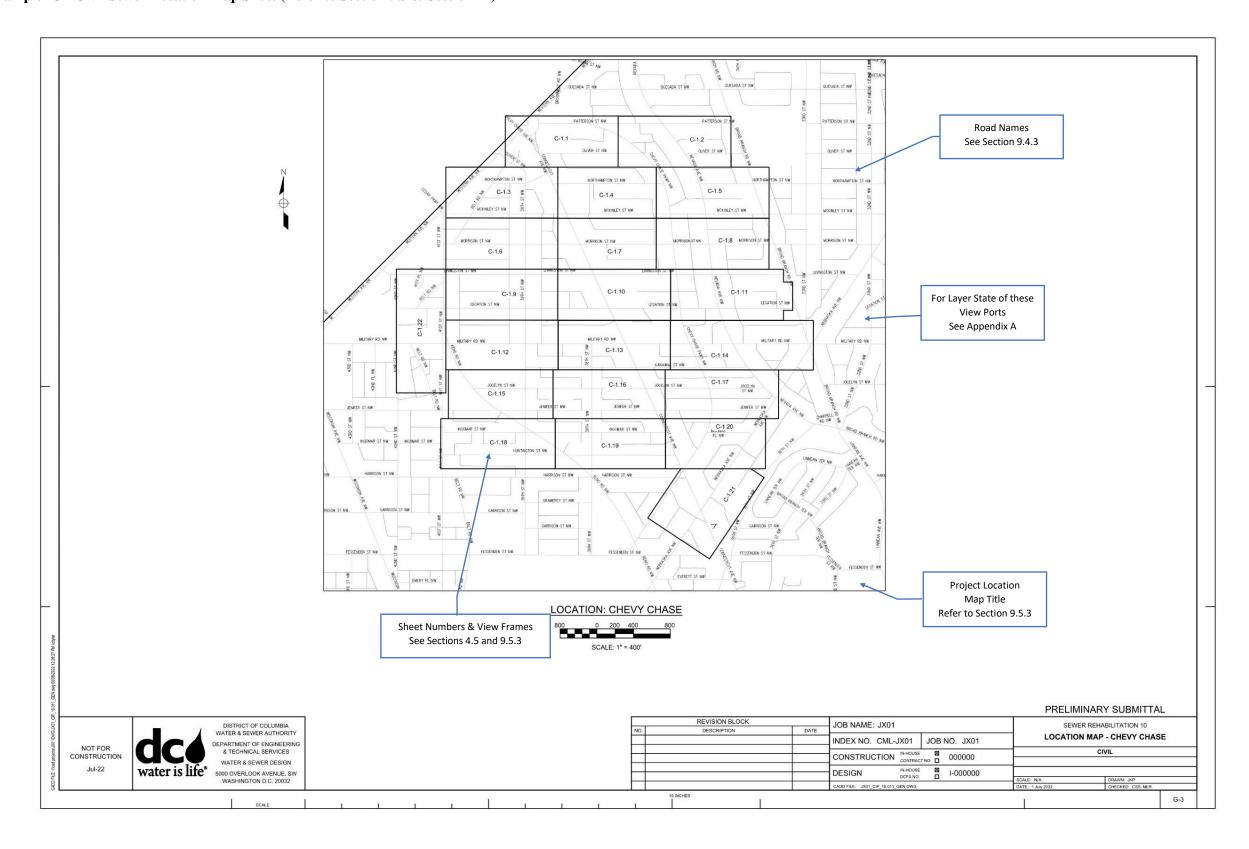


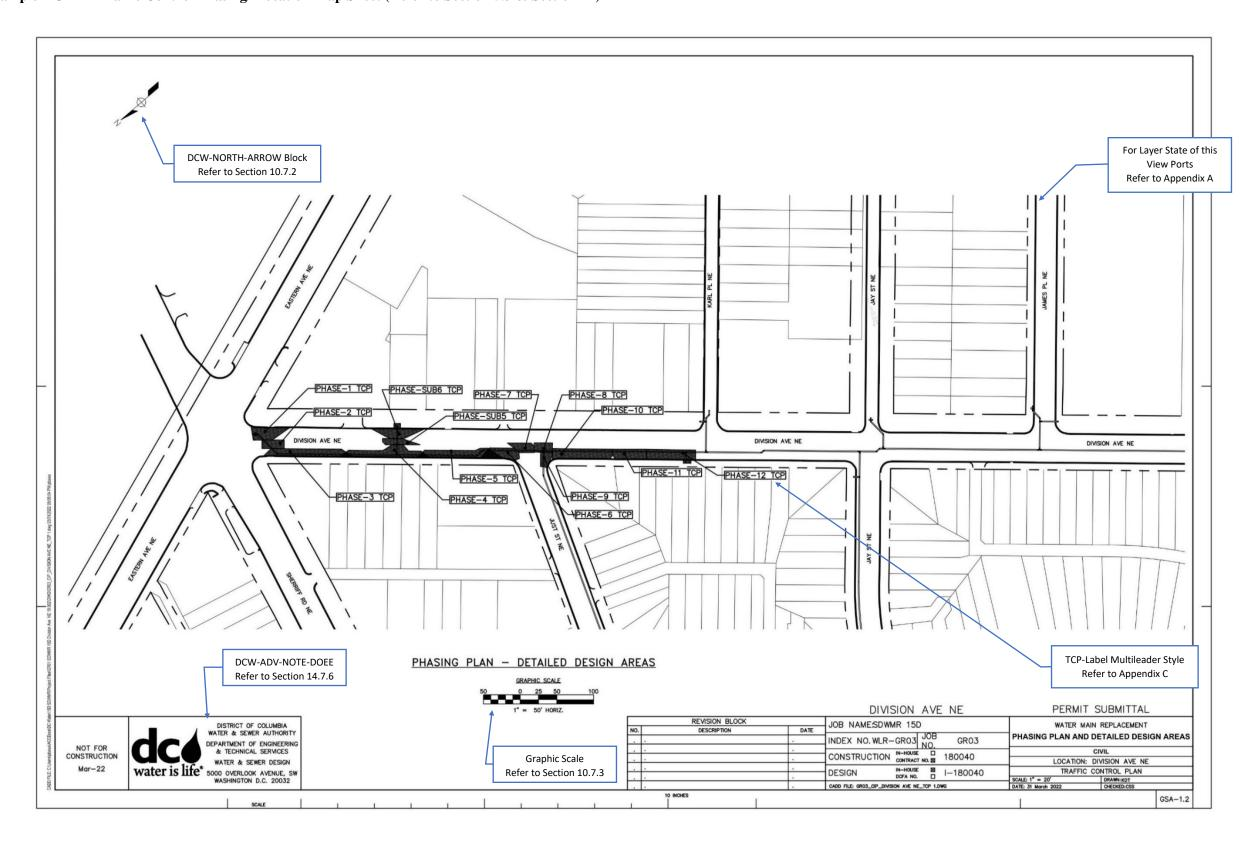


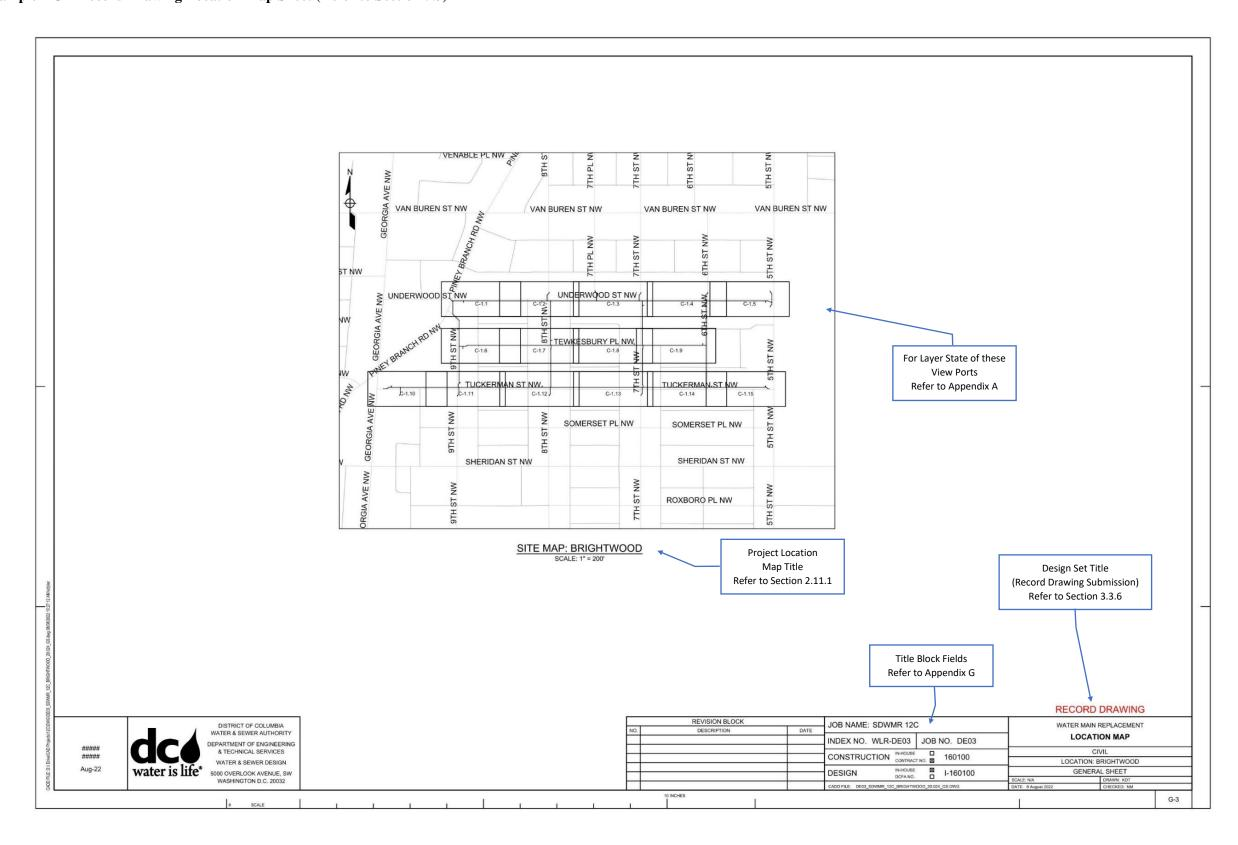



Example – G - Civil Water Location Map Sheet (Refer to Section 5.3 & Section 10)




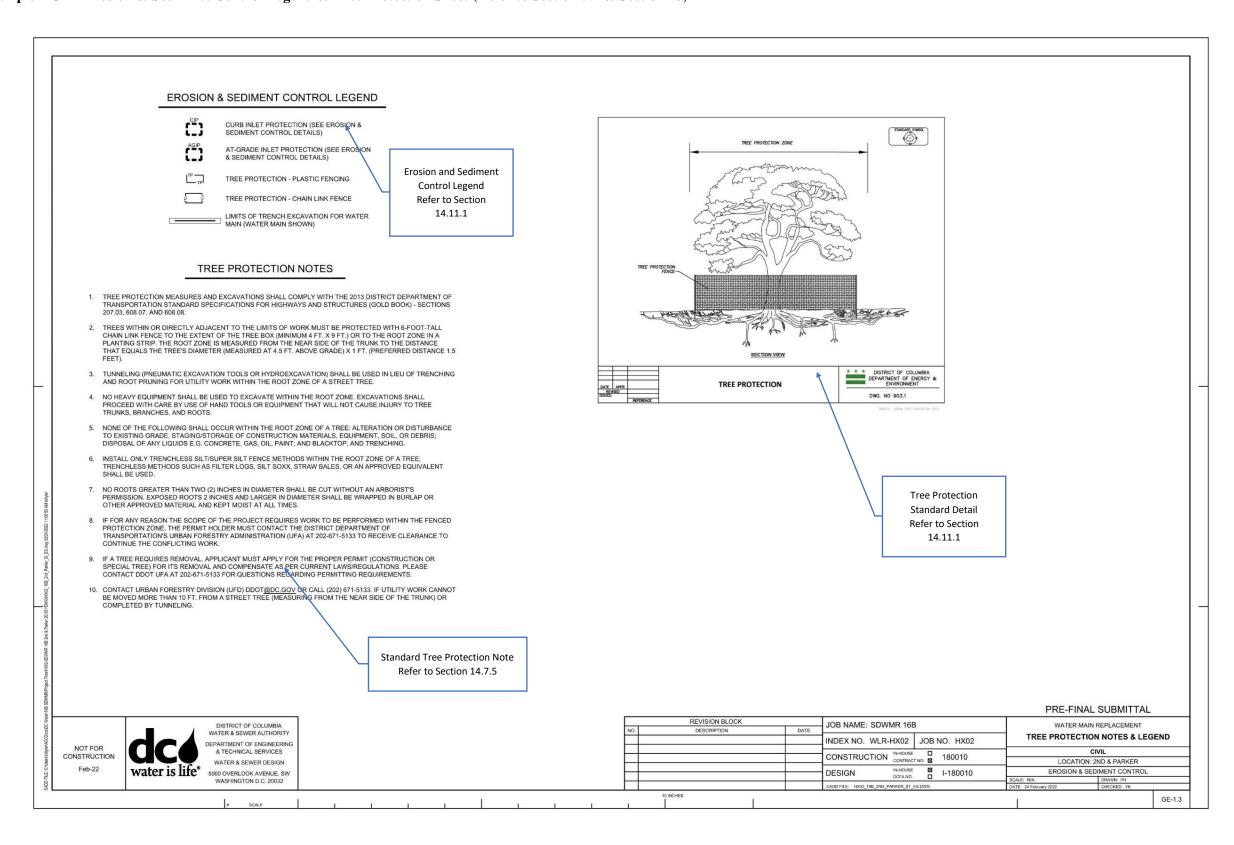









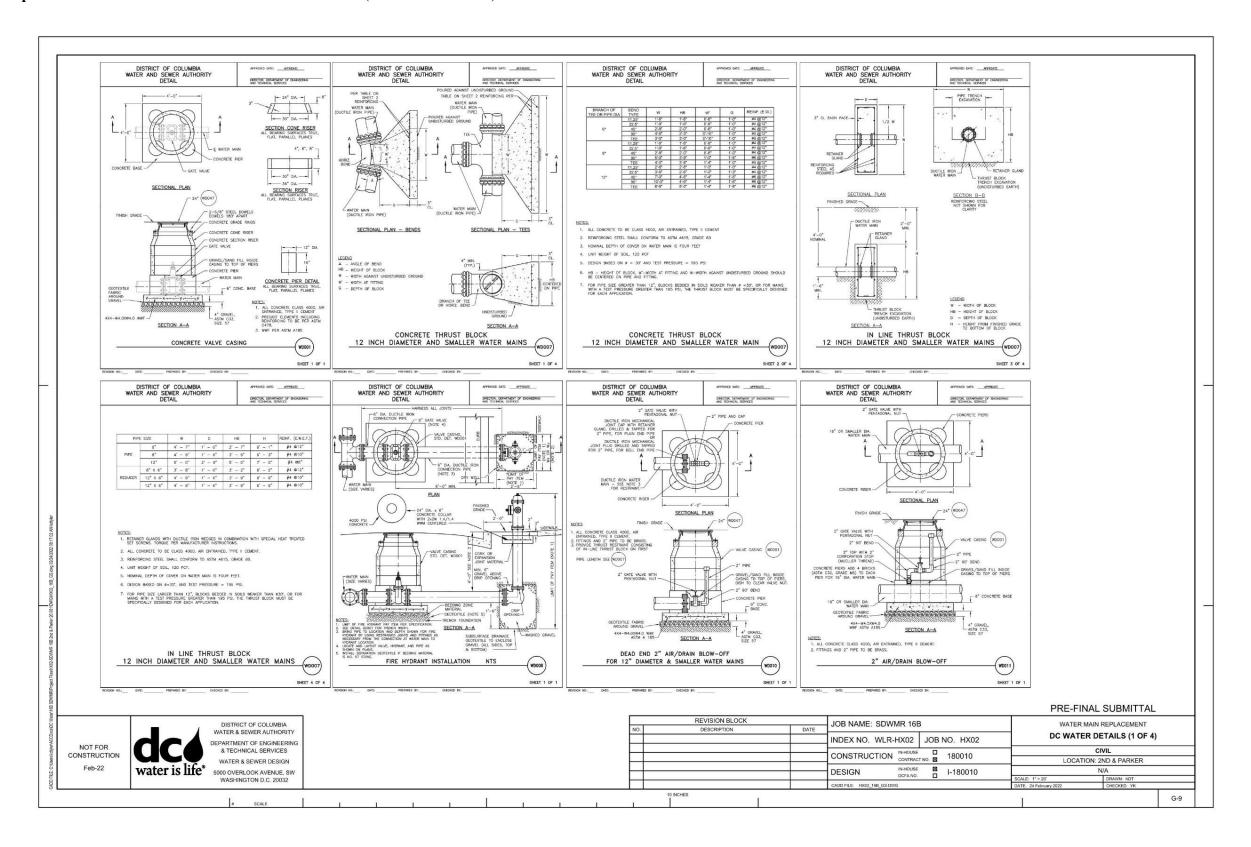





ABBREV	IATIONS AND ACRONYMS									
@	AT CENTER INC	CP	CONCRETE PIPE	HWY	HIGHWAY	PPH	PAYPHONE PROVEDES CURVATURE	UNO	UNLESS NOTED OTHERWISE	
	CENTERLINE DEGREE	CRK CS CSO	CREEK CARBON STEEL	IAPMO	INTERNATIONAL ASSOCIATION OF PLUMBING AND	PRC PRESS	POINT OF REVERSE CURVATURE PRESSURE	USPS USDOT	UNITED STATES POSTAL SERVICE UNITED STATES DEPARTMENT OF	
Δ	DELTA DIAMETER	CSO CSPX	COMBINED SEWER OVERFLOW CONCRETE SEWER PIPE EXTRA STRENGTH	ID	MECHANICAL OFFICIALS INSIDE DIAMETER	PROP	PROPOSED PRESSURE REDUCING VALVE		TRANSPORTATION	
=	EQUAL, EQUALS	CT	COURT	IN	INCH, INCHES	PS	PUMP STATION	V	VALVE	
	FLOWLINE FOOT, FEET	CTRL	CONTROL CHECK VALVE	IN INT	INLET INTERIOR, INTERNAL	PSI PSRA	PUBLIC SPACE INSPECTION PUBLIC SPACE REGULATION AGENCY	VB VCP	VERTICAL BEND VITRIFIED CLAY PIPE	
	INCH, INCHES	CY	CUBIC YARDS	INTERCON	INTERCONNECT	PT	POINT OF TANGENCY	VCPX	VITRIFIED CLAY PIPE EXTRA STRENGTH	
4	PROPERTY LINE TOTAL DEFLECTION ANGLE	D	DRAIN	INV IPMA	INVERT INFRASTRUCTURE PROJECT MANAGEMENT	PVC PVC	POLYVINYL CHLORIDE POLYVINYL CHLORIDE PIPE	VDOT VERT	VIRGINIA DEPARTMENT OF TRANSPORTATION VERTICAL	1
4		DB	DUCT BANK		ADMINISTRATION	PW PWR	POTABLE WATER	VLG	VILLAGE	
AASHTO	AMERICAN ASSOCIATION OF STATE HIGHWAY AND TRANSPORTATION OFFICIALS	DC DCF	DISTRICT OF COLUMBIA DISTRICT OF COLUMBIA FIRE	ISO	ISOLATION	PWR	POWER	VLV VLVS	VALVE VALVES	
AB	ABANDONED	DCMR	DISTRICT OF COLUMBIA MUNICIPAL	JCT	JUNCTION	QA	QUALITY ASSURANCE	VLY	VALLEY	
ABAND ABCSO	ABANDONED ABANDONED COMBINED SEWER OVERFLOW	DCRA	REGULATIONS DEPARTMENT OF CONSUMER AND REGULATORY	JUNCT	JOINT JUNCTION	QC QLA	QUALITY CONTROL QUALITY LEVEL A	VT VW	VALVE NUMBER (TEMPORARY) VIEW	
ABG	ABANDONED GAS		AFFAIRS			QLB	QUALITY LEVEL B	w		
ABSS ABW	ABANDONED SANITARY SEWER ABANDONED WATER	DC WATER	DISTRICT OF COLUMBIA WATER AND SEWER AUTHORITY	L LC	LENGTH LENGTH OF CURVE	QLC	QUALITY LEVEL C QUALITY LEVEL D	W	WATER WEST	
ACSC	ASPHALTIC CONCRETE SURFACE COURSE AMERICANS WITH DISABILITIES ACT	DDOT	DISTRICT DEPARTMENT OF TRANSPORTATION DEGREE	1 E	LINEAR FEET	R	RADIUS	w	WIDE WIRE	
ADA AGIP	AT-GRADE INLET PROTECTION	DEG DET DETS	DETAIL	LG LOD LN LP LP LT	LONG LIMITS OF DISTURBANCE	R/W	RIGHT-OF-WAY	W W&S	WATER AND SEWER	
ANC	ADVISORY NEIGHBORHOOD COMMISSION	DETS	DEPARTMENT OF ENGINEERING AND TECHNICAL SERVICES	LN	LANE LIGHT POLE	RCCP	REINFORCED CONCRETE CULVERT PIPE REINFORCED CONCRETE CYLINDER PIPE	W/ WASA	WITH WATER AND SEWER AUTHORITY	
ANSI AP	AMERICAN NATIONAL STANDARDS INSTITUTE ACCESS PIT	DI	DROP INLET	LP	LOW POINT	RCCPX	REINFORCED CONCRETE CYLINDER PIPE REINFORCED CONCRETE CULVERT PIPE EXTRA	WHC	WATER AND SEWER AUTHORITY WATER HOUSE CONNECTION	
APPROX	APPROXIMATE AIR RELEASE STATION	DI	DUCTILE IRON DIAMETER	LT	LEFT	RCP	STRENGTH REINFORCED CONCRETE PIPE	WM WMATA	WATER MAIN WASHINGTON METROPOLITAN AREA TRANSIT	
ARS ARV	AIR RELEASE VALVE	DIA DIP	DUCTILE IRON PIPE	М	METER	RCPS	REINFORCED CONCRETE CULVERT PIPE		AUTHORITY	
ASPH ASSE	ASPHALT AMERICAN SOCIETY OF SAFETY ENGINEERS	DMH DMS	DRAIN MAINTENANCE HOLE DEPARTMENT OF MAINTENANCE SERVICES	M&P MAC	MEASUREMENT AND PAYMENT MACADAM	RD	STANDARD STRENGTH ROAD	WSO WTR	WATER SHUT-OFF WATER	
ASSE	AMERICAN SOCIETY FOR TESTING AND	DN	DOWN	MAX	MAXIMUM	RED	REDUCE	WV	WATER VALVE	
ATSSA	MATERIALS AMERICAN TRAFFIC SAFETY SERVICES	DN DOEE DPW	DEPARTMENT OF ENERGY AND ENVIRONMENT DEPARTMENT OF PUBLIC WORKS	MB MC/GC	MAILBOX MIXED CONCRETE/GRANITE CURB	RREINF	REINFORCING REQUIRED	WW WWELL	WASTEWATER WET WELL	
	ASSOCIATION	DR	DRIVE	MC/GC W/CG	MIXED CONCRETE/GRANITE CURB WITH	REV	REVERSE	WY	WAY	
AVE AVG	AVENUE AVERAGE	DR DRI DRN DSS	DRIVEWAY	MDSHA	CONCRETE GUTTER MARYLAND STATE HIGHWAY ADMINISTRATION	RJ ROW	RESTRAINED JOINT RIGHT-OF-WAY			
AWWA	AMERICAN WATER WORKS ASSOCIATION	DSS	DEPARTMENT OF SEWER SERVICES	MECH	MECHANICAL	RR	RAILROAD			
BB	BUFFALO BOX	DWG DWS	DRAWING DEPARTMENT OF WATER SERVICES	MFC MFR	MINIMUM FOR CONSTRUCTION MANUFACTURER	RT	RIGHT			
BF	BLIND FLANGE	DWT	DEPARTMENT OF WASTEWATER TREATMENT	MG/CC W/CG	MIXED GRANITE/CONCRETE CURB WITH	S	SEWER			
BFV BLDG	BUTTERFLY VALVE BUILDING	F	EAST, EASTING	MGR	CONCRETE GUTTER MANAGER	S SAN	SOUTH SANITARY			
BLVD	BOULEVARD	E	ELECTRIC	MH	MAINTENANCE HOLE	SCHD	SCHEDULE			
BM BO	BENCHMARK BLOW OFF	E&S EA	EROSION AND SEDIMENT CONTROL EACH	MH MIN MISC	MINIMUM MISCELLANEOUS	SD SDWMR	STORM DRAIN SMALL DIAMETER WATER MAIN REPLACEMENT			
BOT	BOTTOM	EA EC ECB EJ	EDGE OF CONCRETE	MJ MON	MECHANICAL JOINT	SE	SOUTHEAST			
BR BTWN	BIKE RACK BETWEEN	ECB E.I	ELECTRIC CONTROL BOX EXPANSION JOINT	MON MOT	MONUMENT MAINTENANCE OF TRAFFIC	SEQ SF	SEQUENCE SILT FENCE			
BW	BACK OF WALK	EL	ELEVATION	MOT MPD MTD	METROPOLITAN POLICE DEPARTMENT	SF	SQUARE FEET			
BYP BYPS	BYPASS BYPASS	ELB ELEC	ELBOW ELECTRIC	MTD MTL	MULTI TILE DUCT METAL	SH	SPRINKLER HEAD SHEET			
		ELEV	ELEVATION	MUTCD	MANUAL ON UNIFORM TRAFFIC CONTROL	SL	STREET LIGHT			
C C&G	COMMUNICATIONS CURB AND GUTTER	EMB EMC	EMBEDMENT EMERGENCY		DEVICES	SMH SP	SEWER MAINTENANCE HOLE SPACED			
C&L	CLEANING AND LINING	EMH	ELECTRIC MAINTENANCE HOLE	N	NORTH, NORTHING	SP	SUMP PIT			
C/C CAD	CENTER TO CENTER COMPUTER-AIDED DRAFTING	EMS EPA	EMERGENCY MEDICAL SERVICES UNITED STATES ENVIRONMENTAL PROTECTION	N/A NAVD	NOT APPLICABLE NORTH AMERICAN VERTICAL DATUM	SPEC SPRVSR	SPECIFICATION SUPERVISOR			
CADD	COMPUTER-AIDED DESIGN AND DRAFTING		AGENCY	NCHRP	NATIONAL COOPERATIVE HIGHWAY RESEARCH	SQ	SQUARE			
CB	CATCH BASIN CONCRETE CURB	EPMC	ENGINEERING PROGRAM MANAGEMENT CONSULTANT	NE	PROGRAM NORTHEAST	SRP	SURFACE RESTORATION PLAN SANITARY SEWER			
CC&G	CONCRETE CURB AND GUTTER	EQ	EQUAL, EQUALIZATION	NGVD	NATIONAL GEODETIC VERTICAL DATUM	SS	STAINLESS STEEL			
CIP	CAST IRON CAPITAL IMPROVEMENTS PROGRAM	ETR EW	EXISTING TO REMAIN EACH WAY	NIC NO	NOT IN CONTRACT NUMBER	STA	STREET STATION			
CIP	CAST IRON PIPE	EX	EXISTING	NOS	NUMBERS	STD	SINGLE TILE DUCT			
CIP	CLEAN-IN-PLACE CURB INLET PROTECTION	EXIST	EXISTING EXPRESSWAY	NPS NPT NTS	NATIONAL PARK SERVICE NATIONAL PIPE THREAD	STD	STANDARD STEEL			
CIPP	CURED-IN-PLACE PIPE	EXT	EXTENSION	NTS	NOT TO SCALE	STMH	STEAM MAINTENANCE HOLE			
CIR	CIRCLE CIRCULAR SHAPE	EXT	EXTERIOR	NW	NORTHWEST	SUE	SUBSURFACE UTILITY ENGINEERING SURFACE			
CKVLV	CHECK VALVE	FB		O&M	OPERATIONS AND MAINTENANCE	SVC	SERVICE			
CLF CLF	CENTERLINE CHAIN LINK FENCE	FH FHWA	FIRE HYDRANT FEDERAL HIGHWAY ADMINISTRATION	OC OD	ON CENTER OUTSIDE DIAMETER	SW SWR	SOUTHWEST SEWER			
CLR	CLEAR, CLEARANCE	FL	FLOOR	OF	OUTSIDE FACE	SY	SQUARE YARDS			
CLS	CLOSE CONSTRUCTION MANAGER	FLG FM	FLANGE FORCE MAIN	OHW OPNG	OVERHEAD WIRE OPENING	T	TANGENT			
CO	CLEAN OUT	FO	FIBER OPTIC	OSHA	OCCUPATIONAL SAFETY AND HEALTH	Ť	TELEPHONE			
COMB	COMMON COMBINED	FP FT	FLAG POLE FOOT, FEET	OUT	ADMINISTRATION OUTLET	T&B TA&V	TOP AND BOTTOM TAPPING ASSEMBLY AND VALVE			
COMM	COMMUNICATIONS	FWY	FREEWAY	OVHD	OVERHEAD	TC	TOP OF CURB			
CONC	CONDUIT CONCRETE	G	GAS	PC	POINT OF CURVATURE	TC TCP	TRASH CAN TERRA COTTA PIPE			
COND	CONDUIT	GALV	GALVANIZED	PCC PCC	POINT OF COMPOUND CURVATURE	TCP	TRAFFIC CONTROL PLAN			
CONDS	CONDUITS CONNECTED	GC GC&CG	GRANITE CURB GRANITE CURB AND CONCRETE GUTTER	PCC PCCP	PORTLAND CEMENT CONCRETE PORTLAND CEMENT CONCRETE PIPE	TEL TEMP	TELEPHONE TEMPERATURE			
CONN	CONNECTION	GC&G	GRANITE CURB AND GUTTER	PCCP	PRESTRESSED CONCRETE CYLINDER PIPE	TEMP	TEMPORARY			
CONST	CONSTRUCTION CONTACT	GIS GL	GEOGRAPHIC INFORMATION SYSTEM GROUND LAMP	PCT PDE	PERCENT PROJECT DESIGN ENGINEER	TER THK	TERRACE THICKNESS			
CONTIN	CONTINUOUS	GPS	GLOBAL POSITIONING SYSTEM	PE	PLAIN END	TIC	TECHNICAL INFORMATION CENTER			
CORP	CORPORATION	GR GRD	GRADE GROUND	PGL PI	PROFILE GRADE LINE POINT OF INTERSECTION	TL TO	TRAFFIC LIGHT TOP OF			
		GV	GAS VALVE	PKY	PARKWAY	TOC	TOP OF TONCRETE TELEPHONE PEDESTAL			
		GV	GATE VALVE	PL PL	PLACE PROPERTY LINE	TP TRV#	TELEPHONE PEDESTAL TRAVERSE NUMBER			
		H	HYDRANT	PL-G	PLASTIC PIPE - NATURAL GAS	TWZT	TRAFFIC WORK ZONE TECHNICIAN			
		HB HH	HORIZONTAL BEND HAND HOLE	PM PM	PARKING METER PROJECT MANAGER	TYP	TYPICAL			
		HL	HILL	PMK	PARKING METER KIOSK	U	UNKNOWN			
		HORZ HP	HORIZONTAL HIGH POINT	POC POLY	POINT ON CURVE POLYMER	UFA UGE	URBAN FORESTRY ADMINISTRATION UNDERGROUND ELECTRIC			
		HPG HTS	HIGH PRESSURE GAS HEIGHTS	POT PPE	POINT ON TANGENT PERSONAL PROTECTION EQUIPMENT	UMH	UNKNOWN MAINTENANCE HOLE			
	18	піз	neorito	FFE	LASSING FRO LECTION EQUIPMENT					PRE-FINAL SUBMITTAL
	DISTRICT O	F COLUMBIA					REVISION BLOCK JOE	B NAME: SDW	MR 16B	WATER MAIN REPLACEMENT
		ER AUTHORITY			NO.		DESCRIPTION DATE	JIANINE. SDW	VII (10B	
		F ENGINEERING					IND	EX NO. WLR-	HX02 JOB NO. HX02	ABBREVIATIONS & ACRONYMS
NOT FOR	& TECHNICA	L SERVICES								CIVIL
ONSTRUCTIO	ON I	WER DESIGN					COI	NSTRUCTION	CONTRACT NO. M 180010	LOCATION: 2ND & PARKER
Feb-22		et control your and the second							WINDION ST	GENERAL SHEET
(Co.) (Will Co.)	Water IS life 5000 OVERLOO	OK AVENUE, SW ON D.C. 20032					DES	SIGN	DCEANO - I-180010 _	GENERAL SHEET CALE: N/A DRAWN: KDT
		5.0. 20002						FILE: HX02_16B_GS.DW		
						10 INCHES	CADD	FILE: HXUZ_16B_GS.DW	G D	ATE: 24 February 2022 CHECKED: YK

CONSTRUCTION A TECHNICAL SERVICES 180010	Control Cont	DESIGN CO	DED NOTES		DESIGN COL	DED NOTES		DESIGN CO	DED NOTES			
ST PAGE SO SO SO SO SO SO SO S	1927-9880 1000 10		W NOTE	DETAIL		W NOTE	DETAIL		W NOTE	DETAIL		
Table Propose	#27 - FIRE		75,00,00,70			4		1	W093			
Carrier Marco Marco Carrier Marco Ca	TILLY - PRINCE NO. NO.									-		
## 1	11.00					-			W099	WD008		
Taylor Week	10.7-17.00 10.					14	-	March Comment and Comment and	MINO		_	
20	102-7-9880 Visit					-		1/4/03/2010	(007/00909)	-	_	
Part	1879 - WEBD						-		0000000	-		
150 FFRIDE 150	187 - PERD	11.25° - 20" BEND	W006			W057		(0.0012.0002	3333700		Water Fittings and Coded Notes	
## 27-7800	## PATE 1900 1901	11.25° - 24" BEND	W007		20" x 12" TEE	W058		12" CAP	W104			
20	22 - F (1800)	22.5° - 3" BEND	W010		DUCTILE IRON REDUCERS		-	DUCTILE IRON OFFSETS			Refer to Section 3.3.7	
20.7 FERCE	25 - F MEND	22.5" - 4" BEND	W011		4" x 3" REDUCER	W060		4" x 6" OFFSET	W110			
22:1 9500 950	# C PERIOD		50715000			W061		4" x 12" OFFSET	W111			
227-9-1800 909 127-18020000 909 127-18020000 909 127-18020000 909 127-18020000 909 127-18020000 909 127-18020000 909 127-180200000 909 127-180200000 909 127-180200000 909 127-1802000000 909 127-1802000000 909 127-1802000000 909 127-18020000000 909 127-180200000000 909 127-180200000000000000000000000000000000000	28 - 9 800	- Process of the Control of the Cont	357/459/7					4" x 18" OFFSET	W112			
22 - F 1980	287 - 287-2880					10						
## 27-78 MINO	27 - 34 BRDC WOT 1										_	
# - 7-1800	## ** PRINCE 100								_			
# CF-1000	SUPPLY CONTINUES					-					_	
## - FIRED W/02 FIRED W/03 FIRED W/03 W/03 W/03 FIRED W/03 W/03 W/03 FIRED W/03 W/03	## ## ## ## ## ## ## ## ## ## ## ## ##					44001	 		A1000000		-	
## FREND 903 1	## 1 FEBRO WIGGS PEBRO WIGGS PEBBO W					W070		1-10/Atable 10/Atable 10/A	20000000		-	
## 10 - 12 FEAD 100	## CALEFORM (ADMS) ## CALEFORM (-	1		100/09/85		-	
# 5'-9' BIO	#* 2018 0	45° - 12" BEND	W024		3 3 3	1000000000		Treatment trestrations.	CONTRACT.		\dashv	
## 00 - 20 PRIO 10 PRIO	# 47-20-9800 W009 # 47-20-9800 W009 # 51-20-500 W009 # 51-20	45° - 16" BEND	W025		4" SLEEVE (SHORT)		1	1 200 7 200 000 000 000 000 000 000 000 0				
## FAREN BORG NOTE	## SERVICE (LONG) ## SERVICE (L	45° - 20" BEND	W026		6" SLEEVE (LONG)	W072			WD007	WD007		
## ALEN HEROTT WY - FEED W22	## C - PERIO	45° - 24" BEND	W027		6" SLEEVE (SHORT)	W072S		8" IN-LINE THRUST BLOCK	WD007	WD007		
## 15 PER 100	SET - CERED W022	- CO CO.			22.00.00.00.00.00.00.00.00.00.00.00.00.0	W073		12" IN-LINE THRUST BLOCK	WD007	WD007		
90°-FEBRO	2° - FERRO	ATOT ACCENTURE			Section Control of Market Control of Control	54000000000		STANDARD BLOWOFFS				
90°-12 BIRD	Month Mont	Marie and American Control	0007670		Constitution and Constitution and State of State	-		AIR BLOWOFF (IN-LINE)	WD011	WD011		
99TERROD W095 27-ALEONO W095 27-AL	15° - 15°	62.134.62.034.60				1		6" DRAIN BLOWOFF	WD012	WD012		
## 27 # BOD W075	00° - 20° BEND		10000000					I SA 20195, 0.10 e80 e20 e20 e20 e20 e20 e20 e20 e20 e20 e2	WD012	WD012		
## OUTLE RON TEES 72 *** TEE	90"-24" DEND W037 DUCTILE BONT TEES 9" 3" STEE W040 4" 21" TEE W44" TEE W442 6" 4" 4" TEE W444 6" 4" 4" TEE W445 8" 4" T	0.0000000000000000000000000000000000000	NO.CO.	-	The second control of	4		N 20 80 60 80 80 70 70 80			_	
DUTILE HOW TEES	24 SLEEVE (LONG) W077						 	2" AIR BLOWOFF (DEAD END)	WD010	WD010		
# x x TEE	3" x 3" TEE		200058			7.00000000						
# 2" TEE	#* x3*TEE		W040									
# 6" 2" TEE	6" x 3" TEE	100000000000000000000000000000000000000				4						
## SEEVE (TRANSITION) W081 ## AF TEE	8° x 4° TEE	4" x 4" TEE	W042		4" SLEEVE (TRANSITION)	W079						
## 12 SLEEVE (TRAISITION) W092	12" SLEEVE (TRANSITION) W082	6" x 3" TEE	W043		6" SLEEVE (TRANSITION)	W080						
# ** ** TEE	8" x 4" TEE	6" x 4" TEE	W044		8" SLEEVE (TRANSITION)	W081						
PRE-FINAL SUBMITTAL OUT FOR STRUCTION OF ACTE VALVE OF ACT VALVE OF ACTE VALVE OF ACT VALVE OF	8° x 6° TEE				12" SLEEVE (TRANSITION)	W082						
PRE-FINAL SUBMITTAL STORTER SEVER AUTHORITY DEPARTMENT OF ENGINEERING STRUCTION STRUC	8° x 8° TEE W048 6° GATE VALVE W091 8° GATE VALVE W092 8° GATE VALVE W		(1.00.05)		3 00 00 00 00 00 00 00 00 00 00 00 00 00							
PRE-FINAL SUBMITTAL PRE-FINAL SUBMITTAL BISTRICT OF COLUMBIA WATER & SEWER AUTHORITY DEPARTMENT OF ENGINEERING & TECHNICAL SERVICES PRE-FINAL SUBMITTAL REVISION BLOCK NO. DATE NO. DESCRIPTION INDEX NO. WLR-HX02 JOB NAME: SDWMR 16B WATER MAIN REPLACEMENT W NOTES (APPURTNANCES & FIT STRUCTION PROBLEM OF CIVIL	12" x 4" TEE W049 8" GATE VALVE W092 B" GATE	Control Control	2000000			-						
PRE-FINAL SUBMITTAL REVISION BLOCK NO. DESCRIPTION NO. DESCRIPTION INDEX NO. WLR-HX02 DEPARTMENT OF ENGINEERING & TECHNICAL SERVICES A TECHNICAL SUBMITTAL WATER & SEWER AUTHORITY W NOTES (APPURTNANCES & FIT	DISTRICT OF COLUMBIA WATER & SEWER AUTHORITY NO. DESCRIPTION DATE JOB NAME: SDWMR 16B											
DISTRICT OF COLUMBIA WATER & SEWER AUTHORITY NOT FOR NSTRUCTION	DISTRICT OF COLUMBIA NO. DESCRIPTION DATE AWATER SEVER AUTHORITY NO. DESCRIPTION DATE	8" x 4" TEE 8" x 6" TEE 8" x 8" TEE	W047 W048		VALVES 4* GATE VALVE 6* GATE VALVE	W090 W091						
OT FOR STRUCTION		WATER	& SEWER AUTHORITY							DATE	JOB NAME: SDWMR 16B WATER MAIN REI	PLACEMENT
T CONSTRUCTION = 180010	DEPARTMENT OF ENGINEERING JOB NO. HADZ	DEPART 8 TF	MENT OF ENGINEERING CHNICAL SERVICES								INDEX NO. WER-HAUZ JOB NO. HAUZ	
Feb-22 water is life* 5000 OVERLOOK AVENUE, SW J-180010 GENERAL SHEET	WATER & SEWER DESIGN WATER & SEWER DESIGN	WATI										

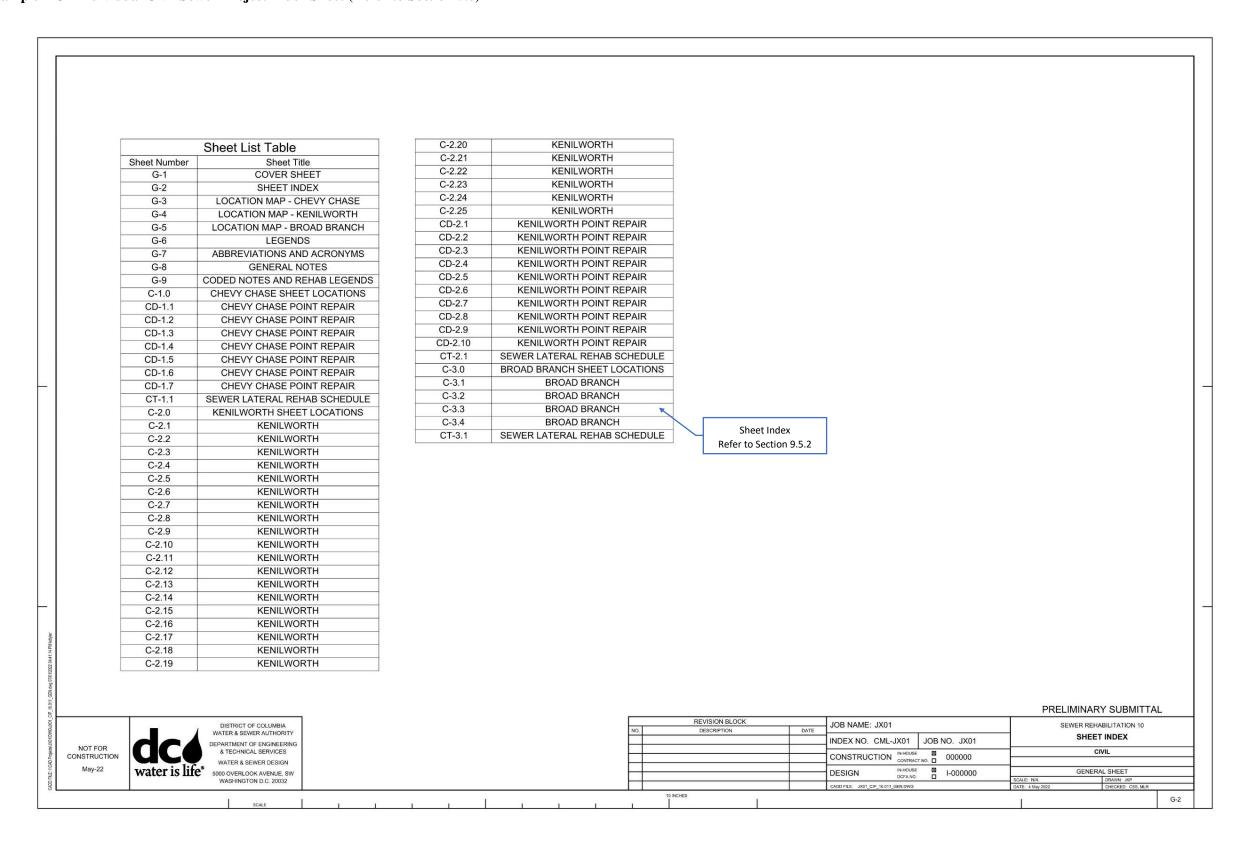




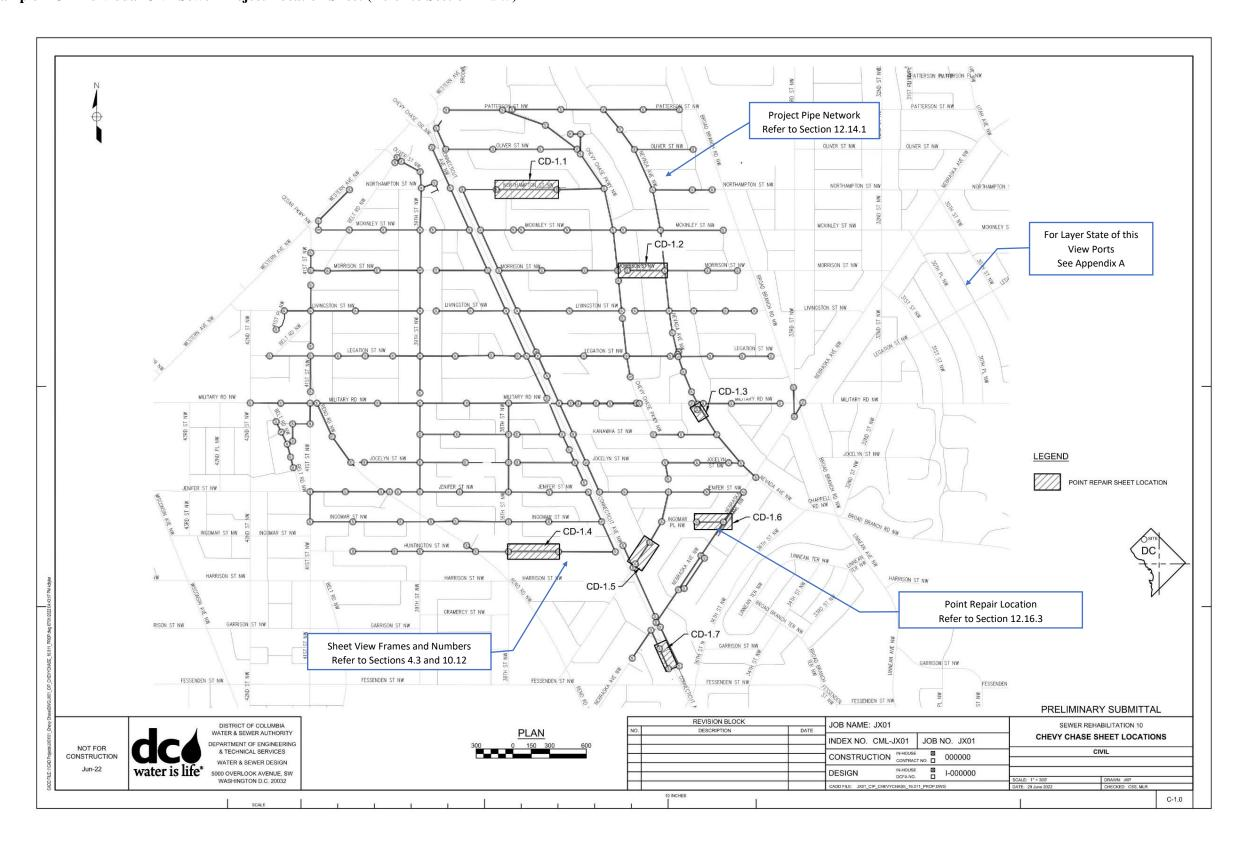
SHEET			WER LATERAL RE	HABILIATION SCI	HEDULE					
	START MH	END MH	DISTANCE FROM START MH (ft)	DEFECT CODE		LATERAL SIZE (in)	REHAB METHOD (CODED NOTE)			
								1		
								-		
]		
								-		
								1		
]		_
								-	Sewer Lateral	
							-		Rehabilitation Schedule	
									Refer to Section 12.16.4	
								1		_
]		
								-		
								-		
]		
								-		
								1		
]		
								-		
								1		
]		
								-		
]		
								-		
								1		
]		
								-		
								1		
]		
								1		
]		
]		
										Sewer Lateral Rehabilitation Schedule Refer to Section 12.16.4



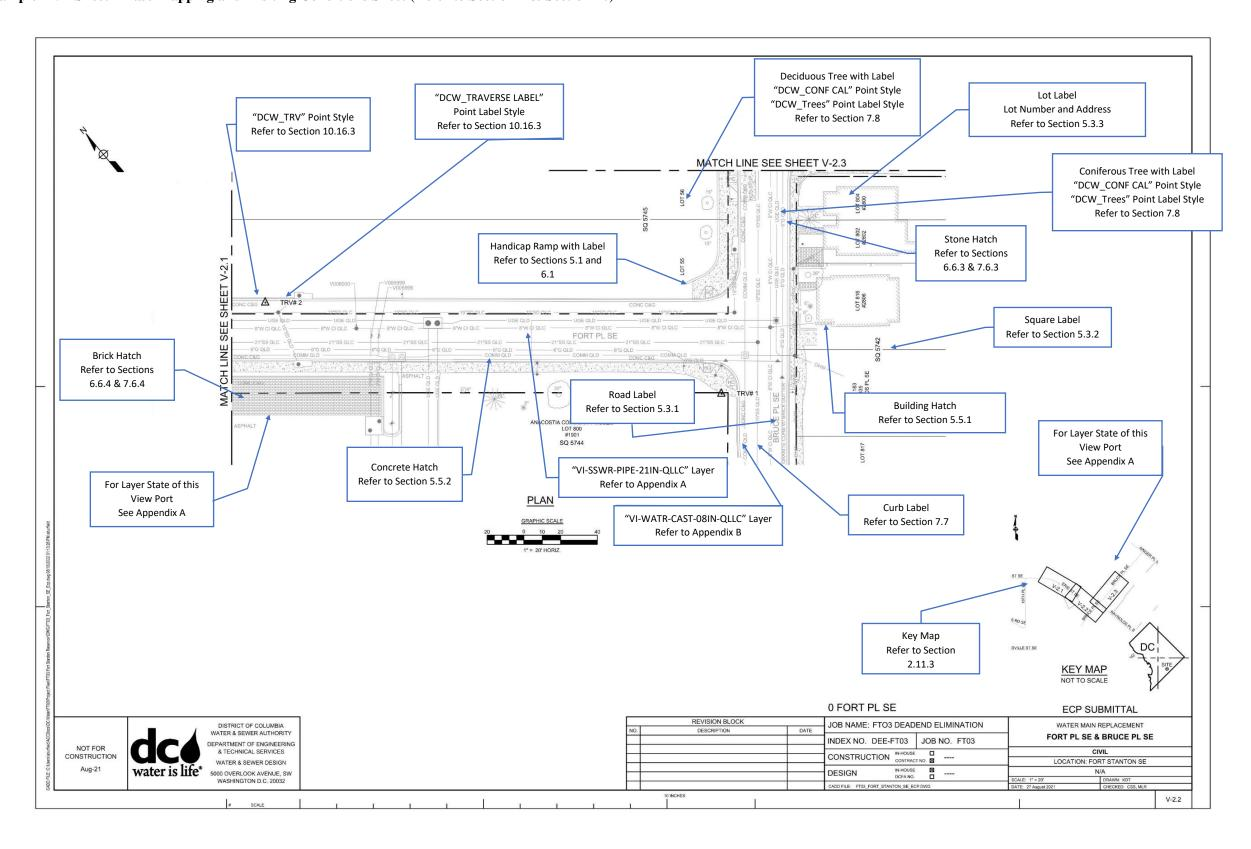
OENEDAL OUEETO	AND OND A DADICED	504 ST VE 6		DIDOE	DD OF A FLV DL OF OUFFT							
	S AND 2ND & PARKER HEET INDEX	Control of the Contro	SHEET INDEX	RIDGE	RD SE & ELY PL SE SHEET INDEX		DEN ST NW SHEET INDEX			STERN AVE NW SHEET INDEX		
DRAWING	TITLE DRAW		TITLE DIX ST NE	DRAWING	TITLE	DRAWING C-4.1	TITLE CONNECTICUT AVE NW		WING -5.1	TITLE PINEHURST CIR NW		
	COVER SHEET CD-		IVIL DETAIL 2.1	C-3.1	ELY PL SE & ANACOSTIA RD SE		CONNECTICUT AVE NW & UPTON S		-5.2	WESTERN AVE NW & ARCADIA PL NW		
G-2	SHEET INDEX CT-	(7)(1)	H & VALVE DATA (1 OF 1)	C-3.2	ELY PL SE - 1	C-4.3	TILDEN ST NW 1	172.0000000	-5.3	WESTERN AVE NW & ABERFOYLE PL NW		
G-3 LOCA	ATION MAPS (1 OF 2)		SERVICE DATA (1 OF 1)	C-3.3	ELY PL SE - 2	C-4.4	TILDEN ST NW & 29TH ST NW		-5.4	WESTERN AVE NW 1		
G-4 LOCA	ATION MAPS (2 OF 2) GE-		COVER SHEET	C-3.4	ELY PL SE & 37TH ST SE	C-4.5	TILDEN ST NW & 28TH PL NW		-5.5	WESTERN AVE NW & BEECH ST NW		
G-5	LEGENDS GE-	-	ENERAL NOTES	C-3.5	ELY PL SE & 37TH PL SE	C-4.6	TILDEN ST NW 2		-5.6	WESTERN AVE NW & CHESTNUT ST NW		
2000		2.3 TREE PROTE	ECTION NOTES & LEGEND	C-3.6	ELY PL SE - 3	C-4.7	TILDEN ST NW & LINNEAN AVE N	IM C	-5.7	WESTERN AVE NW & PINEHURST PKWY NW		
	PPURTNANCES & FITTINGS) GE-	2.4 DOEE STAI	NDARD DETAILS (1 OF 2)	C-3.7	ELY PL SE - 4	C-4.8	TILDEN ST NW 3	C	-5.8	WESTERN AVE NW 2		
	GENERAL NOTES GE-		NDARD DETAILS (2 OF 2)	C-3.8	RIDGE RD SE & D ST SE	C-4.9	TILDEN ST NW & SHOEMAKER ST	NW C	-5.9	WESTERN AVE NW 3		
	TER DETAILS (1 OF 4) GE-		NDARD DETAILS (1 OF 1)	C-3.9	RIDGE RD SE	C-4.10	29TH ST NW	C-	5.10	WESTERN AVE NW & GREENVALE ST NW		
	TER DETAILS (2 OF 4) ES-	2.1	DIX ST NE	C-3.10 C-3.11	RIDGE RD SE & ELY PL SE	C-4.11	28TH PL NW	_	5.11	WESTERN AVE NW & WYNDALE ST NW		
	TER DETAILS (3 OF 4) TER DETAILS (4 OF 4)			CD-3.11	RIDGE RD SE & TEXAS AVE SE SITE DETAILS 3.1 & 3.2	C-4.12	LINNEAN AVE NW 1		5.12	WESTERN AVE NW & 31ST ST NW		
	STANDARD DETAILS			CD-3.1	SITE DETAILS 3.1 & 3.2	C-4.13	LINNEAN AVE NW & TILDEN PL N	1000	5.13	GREENVALE ST NW & CHESTNUT ST NW		
	D ST NE & H ST NE			CT-3.1	AS-BUILT FH & VALVE DATA (1 OF 2)	C-4.14	LINNEAN AVE NW 2		5.14	GREENVALE ST NW 1		
27500000	D ST NE & I ST NE			CT-3.2	AS-BUILT FH & VALVE DATA (2 OF 2)	CD-4.1 CD-4.2	CIVIL DETAILS 4.1 & 4.2		5.15 D-5.1	GREENVALE ST NW 2		
	D ST NE & K ST NE			CT-3.3	WATER SERVICE DATA (1 OF 1)	CD-4.2 CT-4.1	CIVIL DETAIL 4.3 AS-BUILT FH & VALVE DATA (1 OF		0-5.1	CIVIL DETAILS 5.1 & 5.2 CIVIL DETAILS 5.3 & 5.4		
	T NE & 3RD ST NE			GE-3.1	COVER SHEET	CT-4.1	AS-BUILT FH & VALVE DATA (1 OF		0-5.2	CIVIL DETAILS 5.3 & 5.4 CIVIL DETAIL 5.5		
2000	ST NE & 4TH ST NE			GE-3.2	GENERAL NOTES	CT-4.3	WATER SERVICE DATA (1 OF 3)		T-5.1	AS-BUILT FH & VALVE DATA (1 OF 2)		
C-1.6 3RI	D ST NE & H ST NE			GE-3.3	TREE PROTECTION NOTES & LEGEND	CT-4.4	WATER SERVICE DATA (2 OF 3)		Γ-5.2	AS-BUILT FH & VALVE DATA (1 OF 2)		
C-1.7 3R	D ST NE & I ST NE			GE-3.4	DOEE STANDARD DETAILS (1 OF 2)	CT-4.5	WATER SERVICE DATA (3 OF 3)		Γ-5.3	WATER SERVICE DATA (2 OF 1)		
C-1.8 IS	T NE & 2ND ST NE			GE-3.5	DOEE STANDARD DETAILS (2 OF 2)	GE-4.1	COVER SHEET		E-5.1	COVER SHEET		
C-1.9 PARKE	R ST NE & 2ND ST NE			GE-3.6	DDOT STANDARD DETAILS (1 OF 1)	GE-4.2	GENERAL NOTES		E-5.2	GENERAL NOTES		
CD-1.1 CIVI	L DETAILS 1.1 & 1.2			ES-3.1	ELY PL SE & ANACOSTIA RD SE	GE-4.3	TREE PROTECTION NOTES & LEGE	END GE	E-5.3	TREE PROTECTION NOTES & LEGEND		
1.0000000000	CIVIL DETAIL 1.3			ES-3.2	ELY PL SE - 1	GE-4.4	DOEE STANDARD DETAILS (1 OF	(2) GE	E-5.4	DOEE STANDARD DETAILS (1 OF 2)		
	FH & VALVE DATA (1 OF 2)			ES-3.3	ELY PL SE - 2	GE-4.5	DOEE STANDARD DETAILS (2 OF	2) GE	E-5.5	DOEE STANDARD DETAILS (2 OF 2)		
	SERVICE DATA (1 OF 3)			ES-3.4	ELY PL SE & 37TH ST SE	GE-4.6	DDOT STANDARD DETAILS (1 OF	1) GE	E-5.6	DOEE STANDARD DETAILS (1 OF 1)		
	SERVICE DATA (2 OF 3)			ES-3.5	ELY PL SE & 37TH PL SE	ES-4.1	CONNECTICUT AVE NW		3-5.1	PINEHURST CIR NW		
	SERVICE DATA (3 OF 3)			ES-3.6	ELY PL SE - 3		CONNECTICUT AVE NW & UPTON S		3-5.2	WESTERN AVE NW & ARCADIA PL NW		
	COVER SHEET SENERAL NOTES			ES-3.7 ES-3.8	ELY PL SE - 4 RIDGE RD SE & D ST SE	ES-4.3	TILDEN ST NW 1		3-5.3	WESTERN AVE NW & ABERFOYLE PL NW		
	ECTION NOTES & LEGEND			ES-3.9	RIDGE RD SE	ES-4.4	TILDEN ST NW & 29TH ST NW		6-5.4	WESTERN AVE NW 1		
	NDARD DETAILS (1 OF 2)			ES-3.10	RIDGE RD SE & ELY PL SE	ES-4.5	TILDEN ST NW & 28TH PL NW		8-5.5	WESTERN AVE NW & BEECH ST NW		
	NDARD DETAILS (2 OF 2)			ES-3.11	RIDGE RD SE & TEXAS AVE SE	ES-4.6	TILDEN ST NW 2		6-5.6	WESTERN AVE NW & CHESTNUT ST NW		
	NDARD DETAILS (1 OF 1)					ES-4.7 ES-4.8	TILDEN ST NW & LINNEAN AVE N TILDEN ST NW 3		S-5.7 N	WESTERN AVE NW & PINEHURST PKWY NW WESTERN AVE NW 2		
	D ST NE & H ST NE					ES-4.9	TILDEN ST NW & SHOEMAKER ST		3-5.9	WESTERN AVE NW 2	Sheet Index	
ES-1.2 2N	D ST NE & I ST NE					ES-4.10	29TH ST NW		-5.10	WESTERN AVE NW & GREENVALE ST NW	_	.
ES-1.3 2Ni	D ST NE & K ST NE					ES-4.11	28TH PL NW		-5.11	WESTERN AVE NW & WYNDALE ST NW	Refer to Section 9.5.2	2
ES-1.4 K S	T NE & 3RD ST NE					ES-4.12	LINNEAN AVE NW 1	ES	-5.12	WESTERN AVE NW & 31ST ST NW		
200-005	ST NE & 4TH ST NE					ES-4.13	LINNEAN AVE NW & TILDEN ST N	IW ES	-5.13	GREENVALE ST NW & CHESTNUT ST NW		
	ST NE & 2ND ST NE					ES-4.14	LINNEAN AVE NW 2	ES	-5.14	GREENVALE ST NW 1		
	D ST NE & I ST NE T NE & 2ND ST NE							ES	-5.15	GREENVALE ST NW 2		
	ER STINE & 2ND STINE											
											DDE FINAL OU	DMITTAL
1							REVISION BLOCK				PRE-FINAL SUI	
_	DISTRICT OF COLUMBIA	s				NO.	DESCRIPTION	DATE JOI	B NAM	E: SDWMR 16B	WATER MAIN REPL	
	WATER & SEWER AUTHORITY DEPARTMENT OF ENGINEERING	1						_	EX NO	D. WLR-HX02 JOB NO. HX02	SHEET IND	EX
	& TECHNICAL SERVICES	´								JCTION IN-HOUSE ☐ 180010	CIVIL	
OT FOR	& TECHNICAL SERVICES					1 1		I ICO	NSIR	JULIUN = 180010		
STRUCTION	WATER & SEWER DESIGN							1 1 1 1 1 1 1 1 1 1 1 1 1 1 1 1 1 1 1 1			LOCATION: 2ND &	
STRUCTION									SIGN	IN-HOUSE I-180010	GENERAL SH	



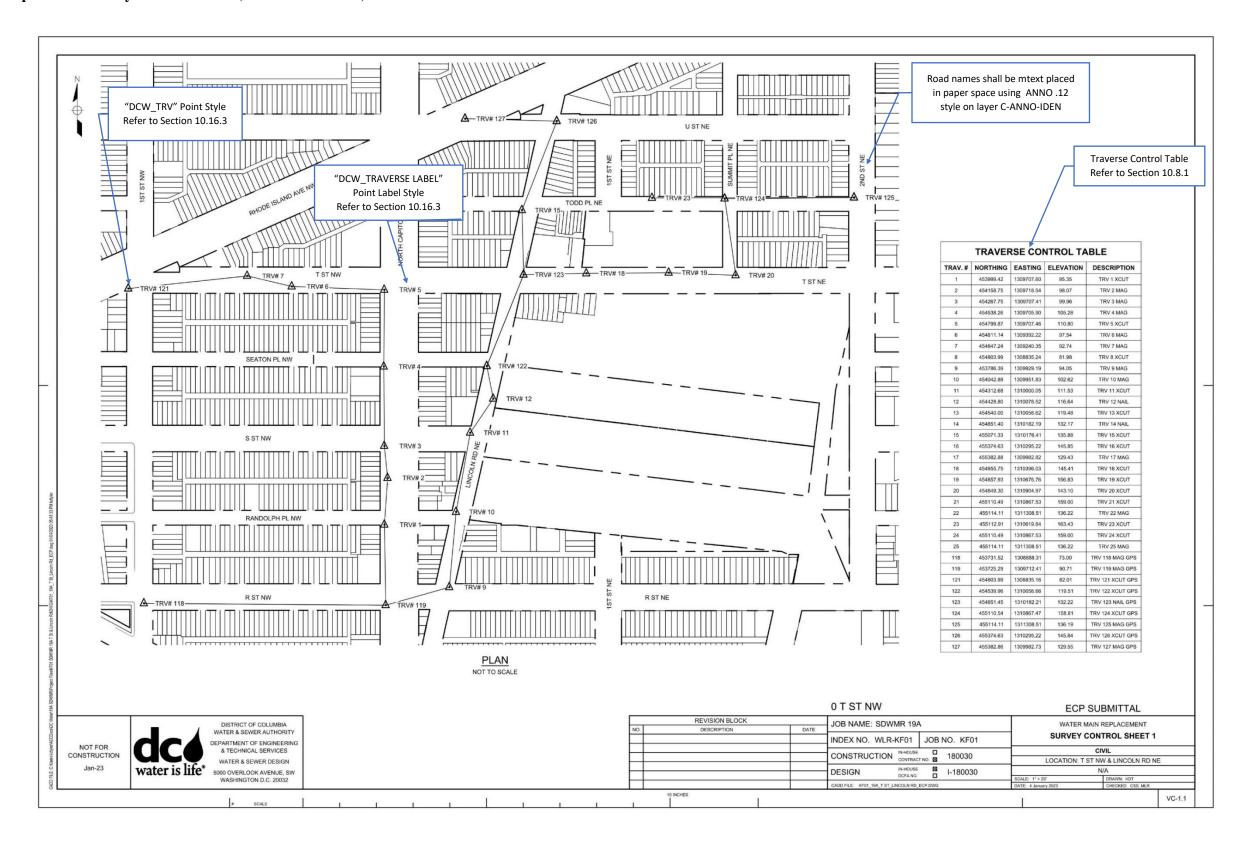
Example – C - Individual Civil Sewer Project Location Sheet (Refer to Section 11.9.5)



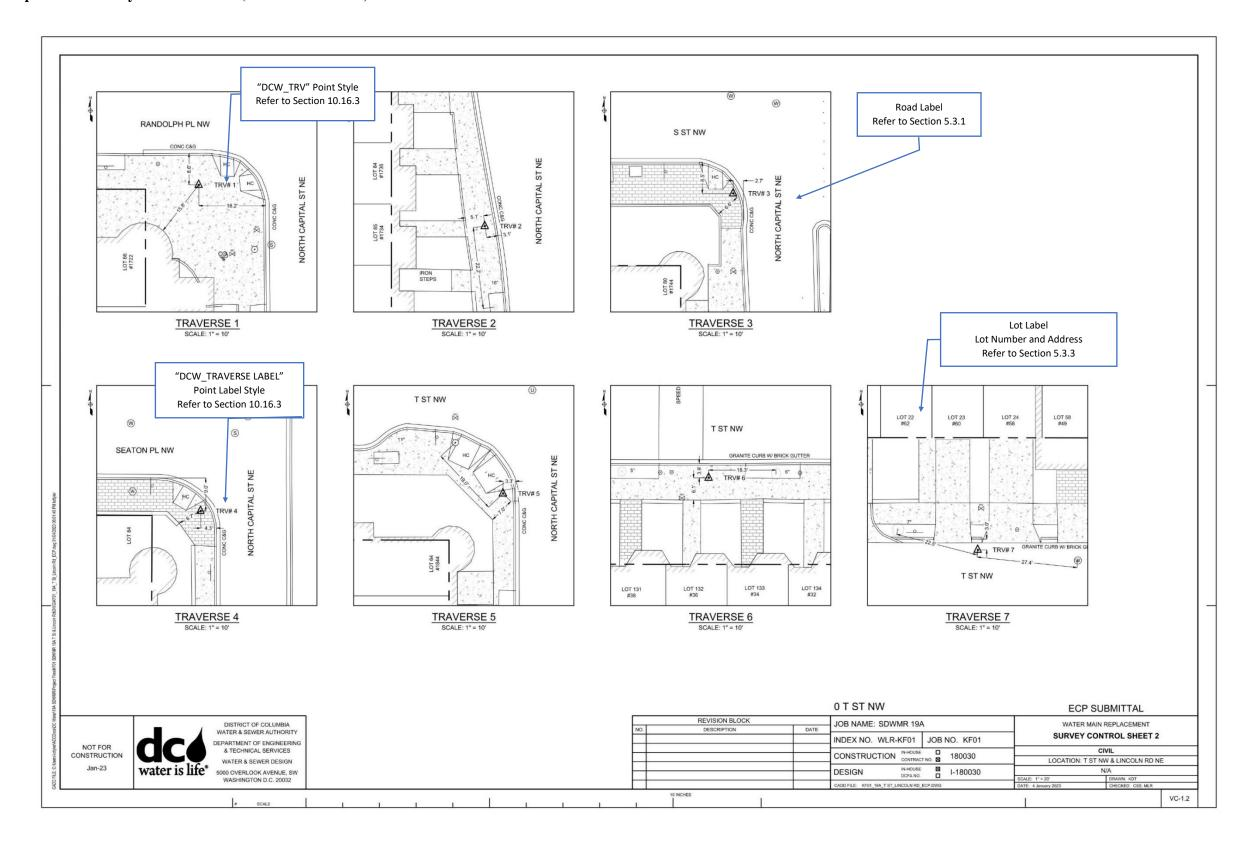
Example – V - Sheet – Base Mapping and Exsiting Conditions Sheet (Refer to Section 7 & Section 10)

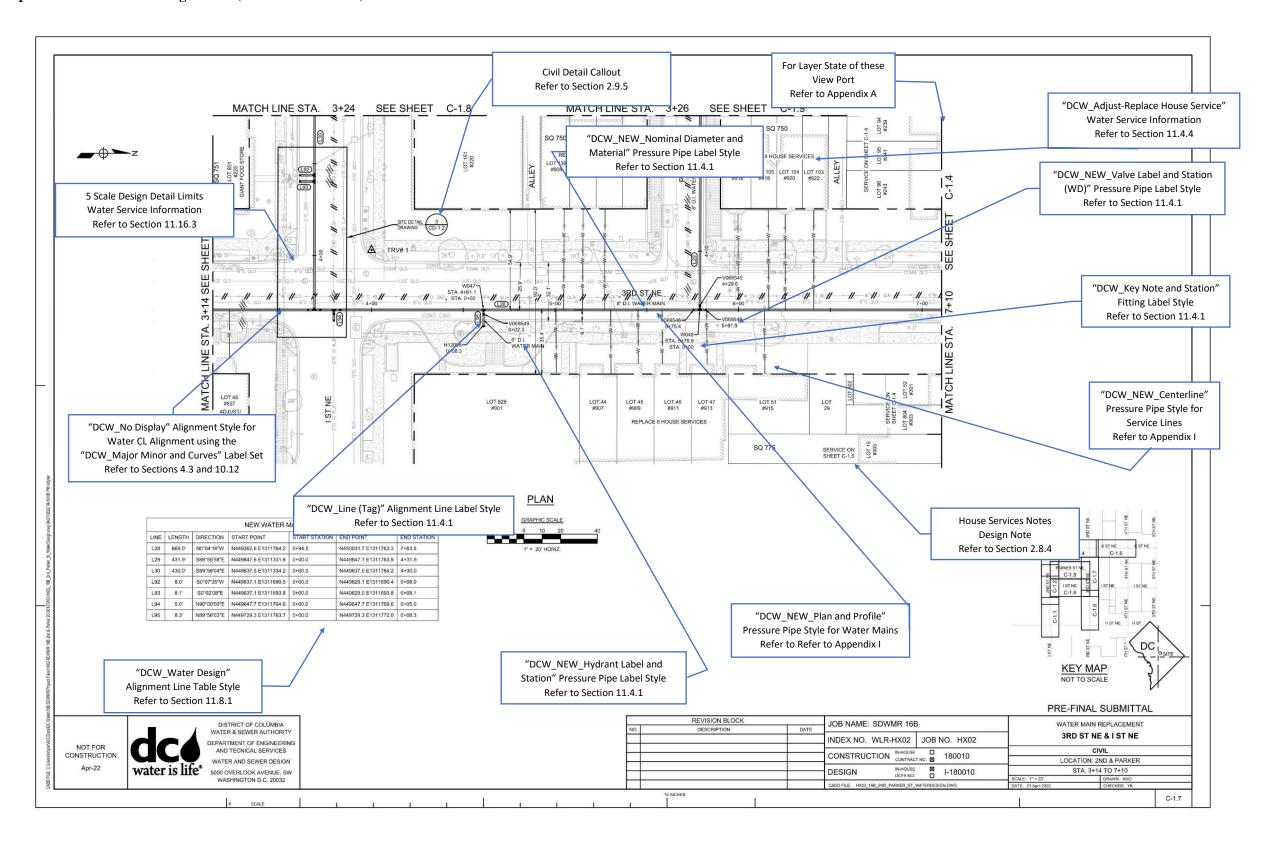


Example - VC – Survey Control Sheet 1 (Refer to Section 10)

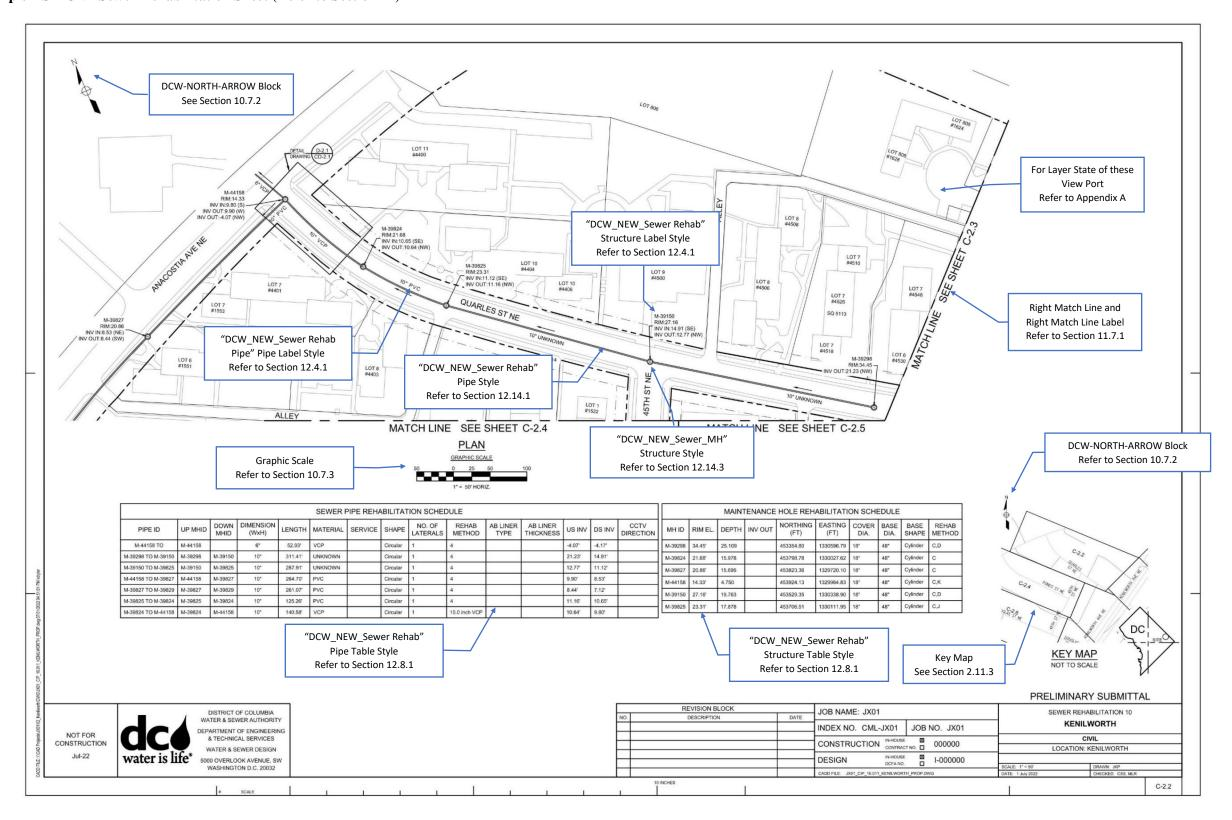


Example - VC – Survey Control Sheet 2 (Refer to Section 10)

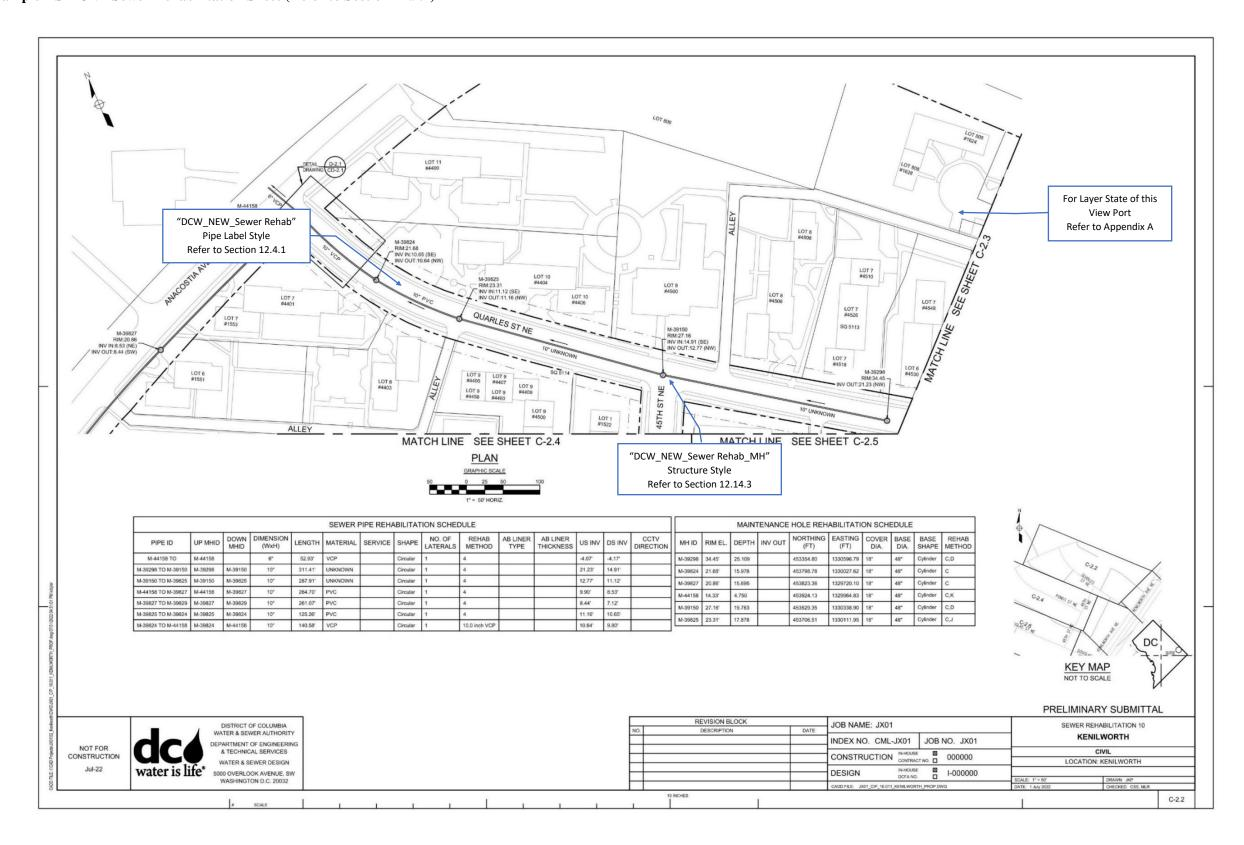




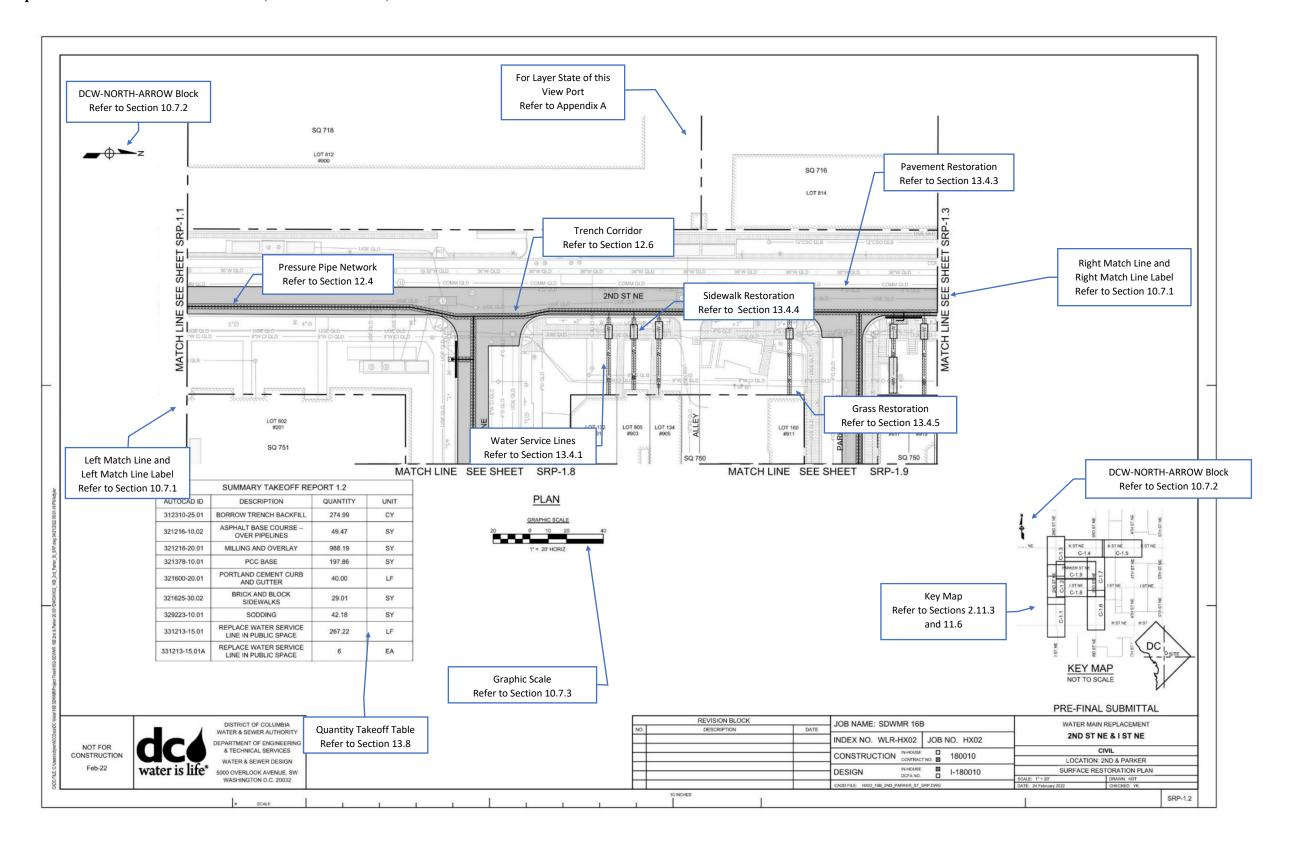
Example – S – Civil Sewer Rehabilitation Sheet (Refer to Section 12)



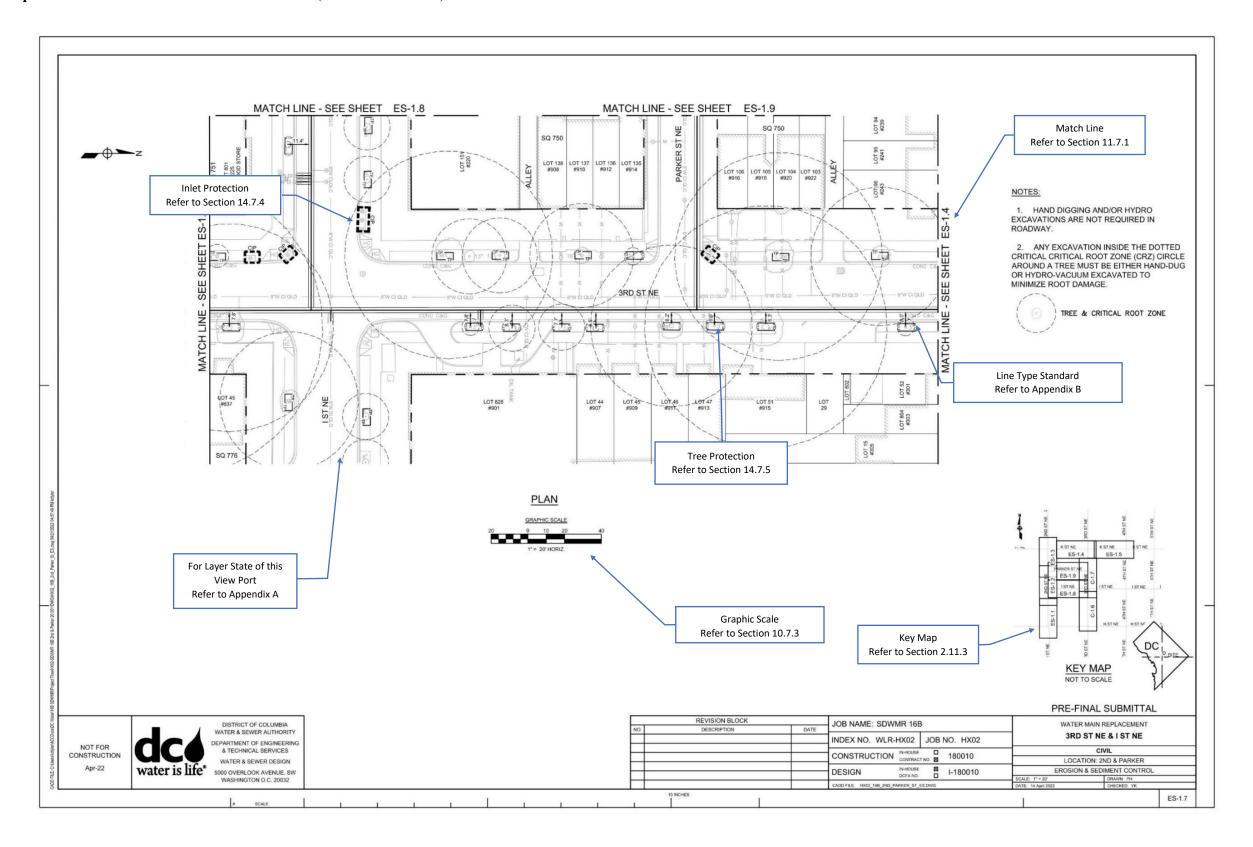
Example – S – Civil Sewer Rehabilitation Sheet (Refer to Section 12.9.4)

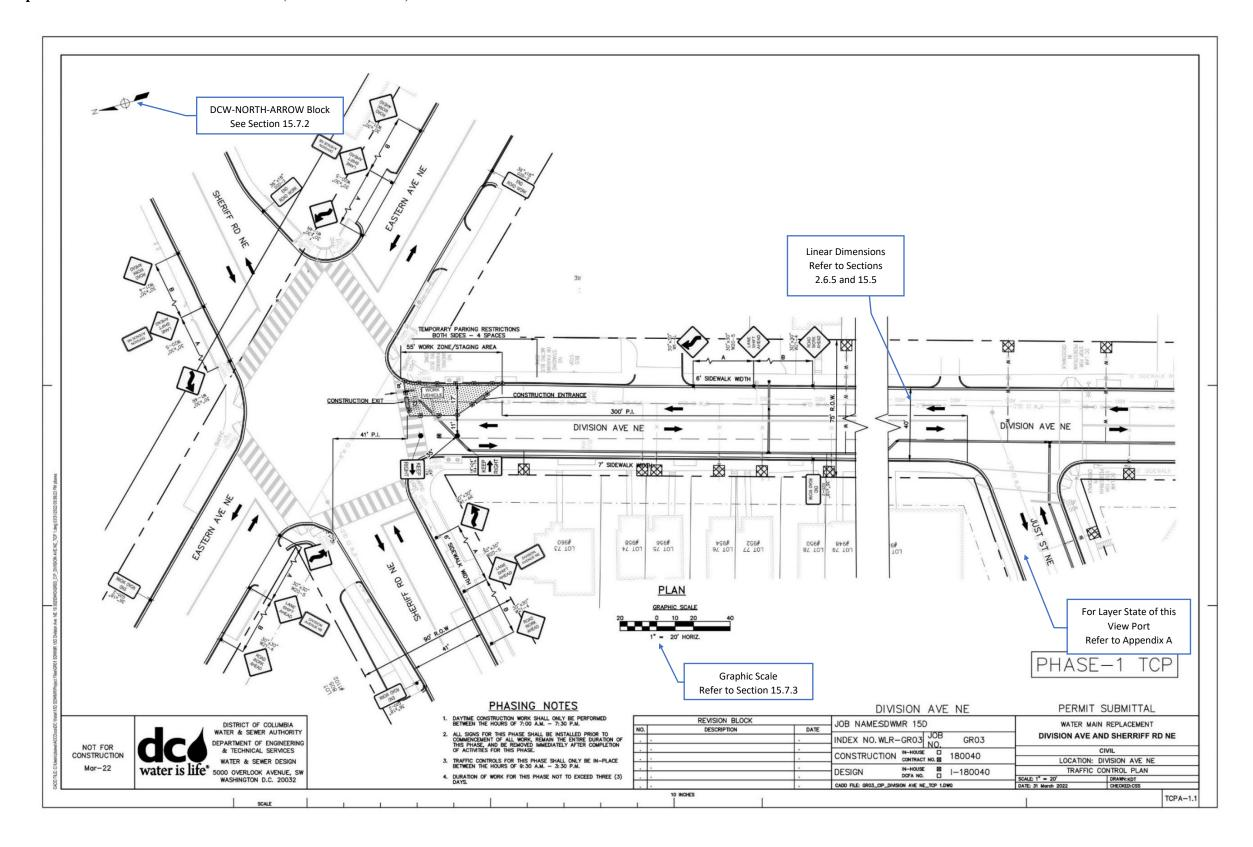


Example - SRP - Surface Restoration Sheet (Refer to Section 13)

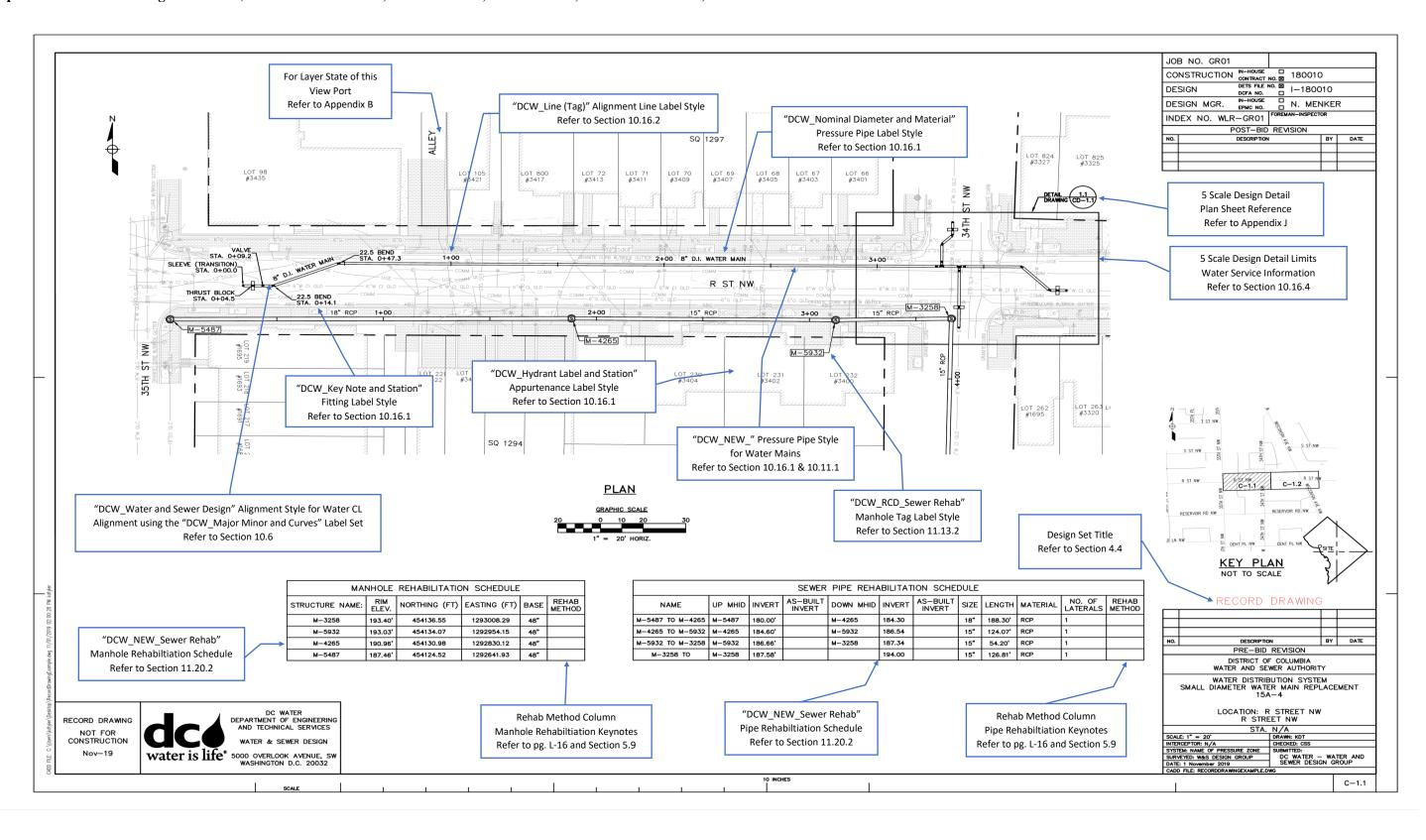


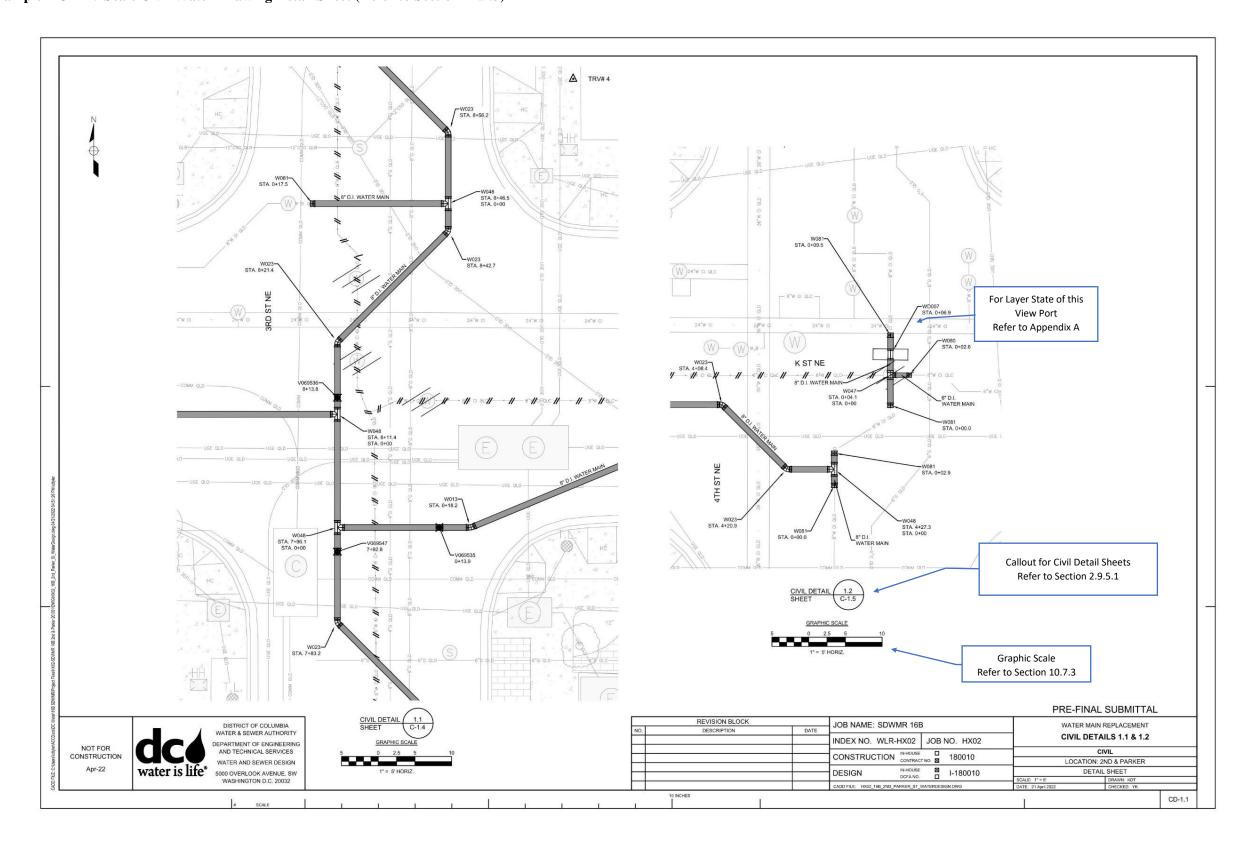
Example - ES - Erosion and Sediment Control Sheet (Refer to Section 14)

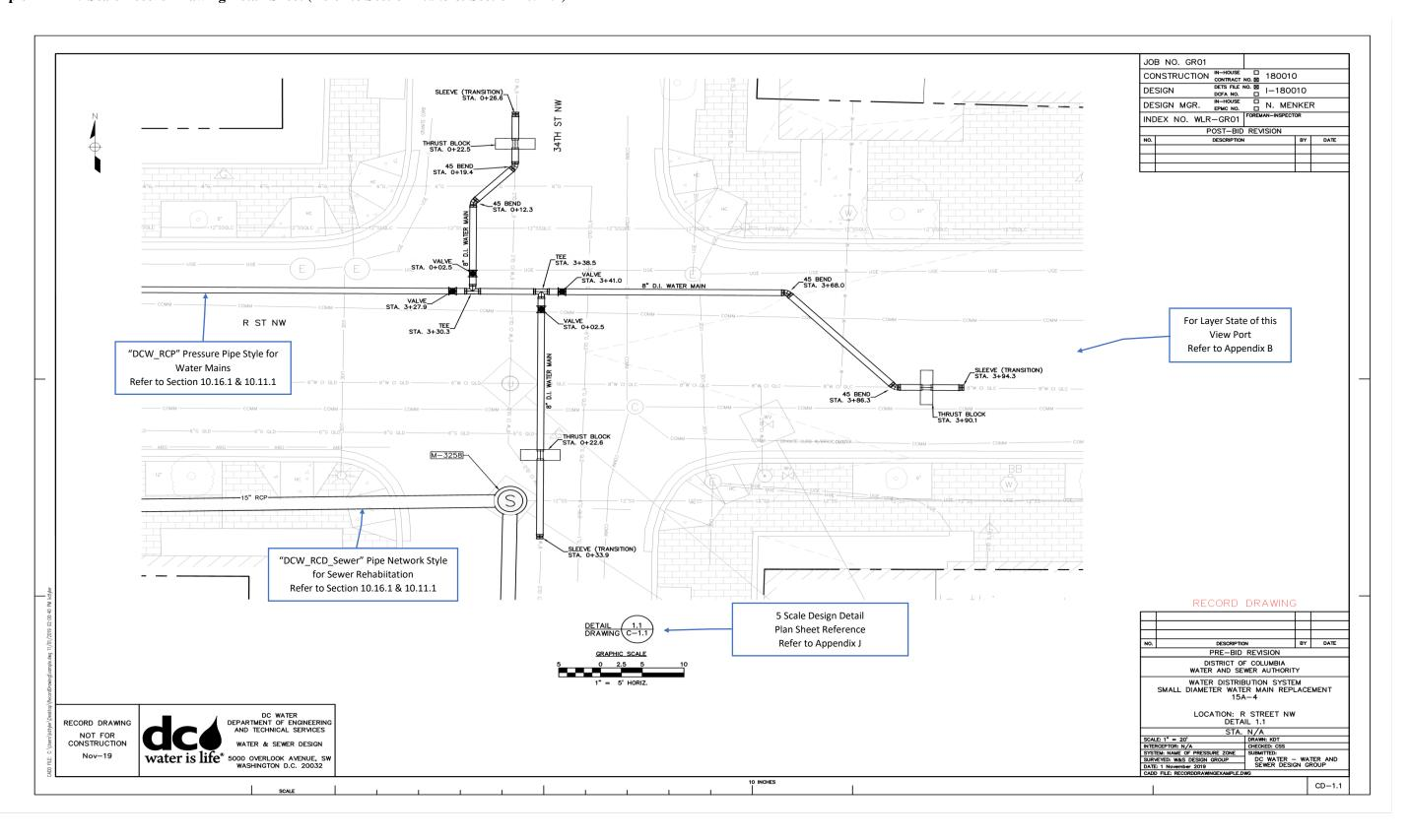


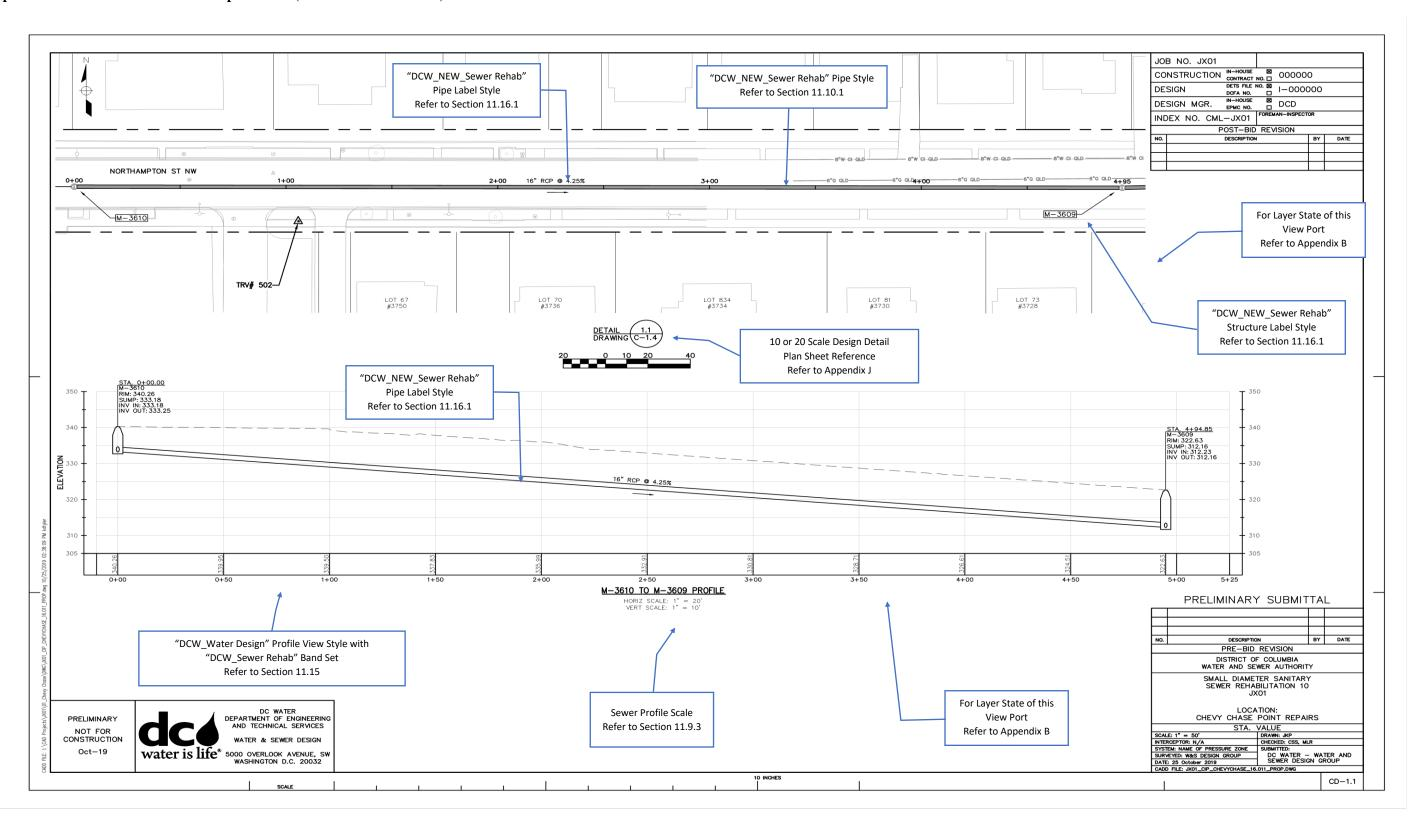


Example - R - Reocrd Drawing Plan Sheet (Refer to Section 10.9.2, Section 10.11.1, Section 11.9.2, and Section 11.11.2)









	$\overline{}$		ATION (TO BE 2153 F.H. DA	TA H120096	F.H. DATA			2100 F.H. DAT	A H121098	F.H. DATA	H12099								
ELEV.	ELI		ELEV.		ELEV.		LEV.	ELEV.		ELEV.									
PRESS. H.H.	H.F	ESS.	PRESS. H.H.	+ -	PRESS. H.H.		RESS. H.	PRESS. H.H.		PRESS. H.H.									
DATE F.B.	DA F.E		DATE F.B.		DATE F.B.		ATE	DATE F.B.		DATE F.B.		Fire	e Hydrant	Stamp				Valve Stan	np
PAGE	PA PA		PAGE	+	PAGE	F.	AGE	PAGE		PAGE		7	r to Sectio				/ R	efer to Section	•
SHEET C	SH SH	EET C-1.2	SHEET	C-1.3	SHEET	C-1.4 Si	HEET C-1.6	SHEET	C-1.7	SHEET (C-1.8	Refer		111.7.5			/ 🗀	erer to section	1 11.7.0
VALVE DATA	V069559	VALVE DATA	A V069557	VALVE DATA	V069558	VALVE DAT	100	VALVE DATA	V069542	VALVE DATA	V069808	VALVE DATA	V06954			VALVE DATA	V069540	VALVE DATA	V069
SIZE KIND	6"	SIZE	8"	SIZE	8"	SIZE	8"	SIZE	8"	SIZE KIND	6"	SIZE	6"	SIZE	8"	SIZE	8"	SIZE	6"
MAKE		MAKE		MAKE		MAKE		MAKE		MAKE		MAKE		MAKE		MAKE		MAKE	
PURPOSE POSITION		PURPOSE POSITION		PURPOSE POSITION		PURPOSE POSITION		PURPOSE POSITION		PURPOSE POSITION		PURPOSE POSITION		PURPOSE POSITION		PURPOSE POSITION		PURPOSE POSITION	
COVER		COVER		COVER		COVER		COVER		COVER		COVER		COVER		COVER		COVER	
MAIN STEM		MAIN STEM		MAIN STEM		MAIN STEM		MAIN STEM		MAIN STEM		MAIN STEM		MAIN STEM		MAIN STEM		MAIN STEM	
TO CLOSE		TO CLOSE		TO CLOSE		TO CLOSE		TO CLOSE		TO CLOSE		TO CLOSE		TO CLOSE		TO CLOSE		TO CLOSE	
TURNS		TURNS		TURNS		TURNS		TURNS		TURNS		TURNS		TURNS		TURNS		TURNS	
PLACED PROP. OF		PROP. OF		PLACED PROP. OF		PLACED PROP. OF		PLACED PROP. OF		PLACED PROP. OF		PLACED PROP. OF		PLACED PROP. OF		PLACED PROP. OF		PLACED PROP. OF	
KEY NUT		KEY NUT		KEY NUT		KEY NUT		KEY NUT		KEY NUT		KEY NUT		KEY NUT		KEY NUT		KEY NUT	
SHEET	C-1.2	SHEET	C-1.2	SHEET	C-1.2	SHEET	C-1.2	SHEET	C-1.2	SHEET	C-1.2	SHEET	C-1.3	SHEET	C-1.3	SHEET	C-1.3	SHEET	C-1.4
VALVE DATA	TBD	VALVE DATA		VALVE DATA		VALVE DAT		VALVE DATA	V069552	VALVE DATA	V069551	VALVE DATA	V06955	VALVE DATA		VALVE DATA	V069549	VALVE DATA	V069
SIZE	6"	SIZE	6*	SIZE	6"	SIZE	8"	SIZE	8"	SIZE	8"	SIZE	8*	SIZE	8"	SIZE	6"	SIZE	8"
MAKE		MAKE		MAKE		MAKE		MAKE		MAKE		MAKE		MAKE		MAKE		MAKE	
PURPOSE		PURPOSE		PURPOSE		PURPOSE		PURPOSE		PURPOSE		PURPOSE		PURPOSE		PURPOSE		PURPOSE	
POSITION		POSITION		POSITION		POSITION		POSITION		POSITION		POSITION		POSITION		POSITION		POSITION	
MAIN STEM		MAIN STEM		MAIN STEM		MAIN STEM		MAIN STEM		MAIN STEM		MAIN STEM		MAIN STEM		MAIN STEM		MAIN STEM	
DEPTH TO CLOSE		DEPTH TO CLOSE		TO CLOSE		DEPTH TO CLOSE		DEPTH TO CLOSE		DEPTH TO CLOSE		DEPTH TO CLOSE		DEPTH TO CLOSE		DEPTH TO CLOSE		DEPTH TO CLOSE	
TURNS		TURNS		TURNS		TURNS		TURNS		TURNS		TURNS		TURNS		TURNS		TURNS	
PLACED		PLACED		PLACED		PLACED		PLACED		PLACED		PLACED		PLACED		PLACED		PLACED	
PROP. OF KEY NUT		PROP. OF KEY NUT		PROP. OF KEY NUT		PROP. OF KEY NUT		PROP. OF KEY NUT		PROP. OF KEY NUT		PROP. OF KEY NUT		PROP. OF KEY NUT		PROP. OF KEY NUT		PROP. OF KEY NUT	
SHEET	C-1.4	SHEET	C-1.4	SHEET	C-1.6	SHEET	C-1.7	SHEET	C-1.7	SHEET	C-1.7	SHEET	C-1.7	SHEET	C-1.7	SHEET	C-1.7	SHEET	C-1.7
		VALVE DATA	A V069546	VALVE DATA	V069545	VALVE DAT	A V069556	VALVE DATA	V069544	VALVE DATA	V069536								
		SIZE	8"	SIZE	8"	SIZE	6"	SIZE	6"	SIZE	8"								
		MAKE		MAKE		MAKE		MAKE		MAKE									
		PURPOSE		PURPOSE		PURPOSE		PURPOSE		PURPOSE									
		POSITION		COVER		POSITION		POSITION		POSITION									
		MAIN STEM		MAIN STEM		MAIN STEM		MAIN STEM		MAIN STEM									
		TO CLOSE		TO CLOSE		DEPTH TO CLOSE		DEPTH TO CLOSE		TO CLOSE									
		TURNS		TURNS		TURNS		TURNS		TURNS									
		PLACED PROP. OF		PLACED PROP. OF		PLACED PROP. OF		PLACED PROP. OF		PLACED PROP. OF									
		KEY NUT		KEY NUT		KEY NUT		KEY NUT		KEY NUT									
		SHEET	C-1.7	SHEET	C-1.7	SHEET	C-1.8	SHEET	C-1.9	SHEET	CD-1.1								
																	DDI	E-FINAL SUBN	MITTAL
T	200.00	Diete	RICT OF COLUMBIA								REVISION BL			OB NAME: SDWM	R 16B	T	3 - 3 - 3	ATER MAIN REPLACE	
	1-	WATER	& SEWER AUTHORITY							NO.	DESCRIPTION		DATE	IDEX NO. WLR-H		HX02		T FH & VALVE D	
NOT FOR NSTRUCTION	ac		ENT OF ENGINEERIN CHNICAL SERVICES	IG									100					CIVIL	
		1:Co WATE	R & SEWER DESIGN											ONSTRUCTION "		30010	L	OCATION: 2ND & PA	RKER
Apr-22	water is	ше 5000 OV	ERLOOK AVENUE, SV HINGTON D.C. 20032	′									100	ESIGN	CFARO.	180010	SCALE: N/A	DRAWN:	KDT
				1						1 1				DD FILE: HX02_16B_2ND_PAR	ED OF MATERDERICAL D		DATE: 21 April 2022	CHECKED	n Nov

PRINCE ACCORNES STITEST NAME LOT SOURCE POWATE PUBLIC POWATE PUBLIC CONTROL	Property	Property		
Part	Marie Principal Principal Marie	Property		
Part	Marie Property Marie Property Marie	Property		
PRINCE ACCORNES STITEST NAME LOT SOURCE POWATE PUBLIC POWATE PUBLIC CONTROL	MINIST MODIFIED MODIFIED 10 10 10 10 10 10 10 1	March Professor Accounts Street Name U7 SOURCE Professor Profe		
Model Tolson To	SAISH 196	10 1948 790 200		100000000000000000000000000000000000000
\$1,000 \$	1939 190	10 1998 90 200 FM 172 772 N.S. NO FORTHY NAME WAS OF THE A PROPERTY COURS COURSE	200000000000000000000000000000000000000	EASTING
1 1 1 1 1 1 1 1 1 1	13 15 15 15 15 15 15 15	1-12 399829 375		
1-12 200-2018 201 200 DET NE 132 750 COPPER COPPER SPEN OF SCHOOL SPEN OF SCHO	Second S	1-12 1995 190 200 T NE 12 790 COPPER PART OF THE CONTROL OF THE NUMBER		
1.00 1.00	1	1-12 309133 505 300 ST ME 151 750 CAD COPPER TF S OF B.D.D.SE FOR SERVER ST. FE DE COMB 44014499 3511405 300 ST ME 151 300 ST ME 300		
1985-09 19 200 STNE 19 200 STNE 19 700 NOT IDENTIFY COPPER 19 S. OF S. BLOGLINE OF PARKER ST. AP 28 OF PAR	9-03 99999 911 NOSTHE 91 790 NOT SCHEPT OPPRE	1-12 3-95868 911		
1.14 1.14	1949-94 191	1-12 39779 979 979 790 971 11 129 790 978 11 12 790 12 120 770 120 120 770 120		
C-12 3997796 919 290.95 T ME 130 790 LEAD COPPER MOTIDINITY A4898.1.99 1311466.92 C-12 290.95 T ME 127 790 LEAD COPPER MOTIDINITY A4898.2.9 C-13 3997781 293 280.95 T ME 128 790 LEAD COPPER MOTIDINITY A4898.2.9 C-13 280.97 T ME 157 790 LEAD COPPER MOTIDINITY A4898.8.8 131146.2.2 C-13 280.97 T ME 157 790 LEAD COPPER MOTIDINITY A4898.8.8 131146.2.2 C-13 280.97 T ME 280.97	Section Sect	2-12 309779		
C-1.3 3997786 921 29.00 ST NE 127 750 LEAD COPPER ST NE 128 750 LEAD COPPER ST NE 156 750 COPPER ST NE 156 750 COPPER ST NE 157 750 LEAD COPPER ST NE	Source Set 20	2-3 399776		
C-1.3 2007762 929 M ST NE 156 750 COPPER COPPER COPPER MOTIOENTIFY 46996.88 131143.7.8 — C-1.3 3007763 203 K ST NE 0.26 749 N.L.S NLS NLS NLS NCTIDENTIFY 46996.88 131140.2 — C-1.4 301375 200 K ST NE 0.26 749 NOTIOENTIFY MOTIOENTIFY MO	March Marc	1.51 1.51		
C-1.3 3097783 203 K ST NE 157 790 LEAD COPER	Service 1997 1998 1897 1898 1898 1998 1840 1998 1998 1840	2-13 2007/16 200 K ST NE 157 750 LEAD COPPER MOTIGENTY 44996.88 331-403 311-313 320 K ST NE 232 740 NOT IGENTY MOTIGENTY MOT		
C-1.4 3144214 259	SAMELY 1986	1.444 2.58		
C-1.4 3096412 1005 3RD ST NE 58 774 COPPER COPPER 125 W F 3 TEM VALVE AT ABBEY PL & L S COPPER 450160.76 131180.4.46 10-1.4 3097764 205 K ST NE 158 750 LEAD COPPER 91*E OF 3 STEM VALVE AT 200 K ST S 27 30* 5 O S CURB. Y E OF W PART WALL COPPER 449906.8 131143.3 3 S CLAR 3097766 209 K ST NE 811 750 LEAD COPPER 1 NOT IDENTIFY 449986.8 1311446.5 S CLAR 3097767 211 K ST NE 159 750 LEAD COPPER 1 127*E E CURB OF 210 A K ST NE 814 750 LEAD COPPER 1 127*E E CURB OF 210 A K ST NE 814 750 LEAD COPPER 1 131476.6 S CLAR 3097769 215 K ST NE 814 750 LEAD COPPER 1 NOT IDENTIFY 449906.8 1311476.6 S CLAR 3097769 215 K ST NE 814 750 LEAD COPPER 1 NOT IDENTIFY 449906.8 1311476.6 S CLAR 3097770 217 K ST NE 147 750 COPPER 1 NOT IDENTIFY 449906.8 131152.47 CLAR 3097772 219 K ST NE 148 750 COPPER COPPER 1 NOT IDENTIFY 449906.8 131152.5 S CLAR 3097772 219 K ST NE 148 750 COPPER COPPER 1 NOT IDENTIFY 449906.8 131152.5 S CLAR 3097772 211 K ST NE 149 750 COPPER COPPER 1 NOT IDENTIFY 449906.8 131152.5 S CLAR 3097772 211 K ST NE 149 750 COPPER COPPER 1 NOT IDENTIFY 449906.8 131152.5 S CLAR 3097772 221 K ST NE 149 750 COPPER COPPER 1 NOT IDENTIFY 449906.8 131152.5 S CLAR 3097772 221 K ST NE 150 750 COPPER COPPER 1 NOT IDENTIFY 449906.8 131152.5 S CLAR 3097774 225 K ST NE 150 750 COPPER COPPER 1 NOT IDENTIFY 449906.8 131152.5 S CLAR 3097775 227 K ST NE 150 750 COPPER COPPER 1 NOT IDENTIFY 449906.8 131153.5 CLAR 3097776 229 K ST NE 150 750 COPPER COPPER 1 NOT IDENTIFY 449906.8 131153.5 CLAR 3097776 229 K ST NE 150 750 COPPER COPPER 1 NOT IDENTIFY 449906.8 131153.5 CLAR 3097776 229 K ST NE 150 750 COPPER COPPER 1 NOT IDENTIFY 449906.8 131153.5 CLAR 3097776 229 K ST NE 150 750 COPPER COPPER 1 NOT IDENTIFY 449906.8 131153.5 CLAR 3097776 229 K ST NE 150 750 COPPER COPPER 1 NOT IDENTIFY 449906.8 131153.5 CLAR 3097776 229 K ST NE 150 750 COPPER COPPER 1 NOT IDENTIFY 449906.8 131153.5 CLAR 3097776 229 K ST NE 150 750 COPPER COPPER 1 NOT IDENTIFY 449906.8 131153.5 CLAR 3097776 229 K ST NE 150 750 COPPER COPPER 1 NOT IDENTIFY 449906.8 131153.5 CLAR 30	March Marc	14.4 9096412 1909 30.05 NE 58 774 COPPER COPPER 139.00 FOR 139.		
C-1.4 3097764 205 K ST NE 158 750 LEAD COPPER 91'E OF 3 STEM VALVE AT 2ND & K ST SE 9' 30' S OF S CURB. 9'E OF W PART WALL COPPER 449996.68 1311420.6 C-1.4 3097765 207 K ST NE 811 750 LEAD COPPER NOT IDENTIFY 449966.88 131143.73 NOT IDENTIFY 44996.88 1311446.55 NOT IDENTIFY 44996.88 1311446.55 NOT IDENTIFY 44996.88 1311466.54 NOT IDENTIFY 44996.88 1311466.54 NOT IDENTIFY 44996.88 1311466.54 NOT IDENTIFY 44996.88 1311466.54 NOT IDENTIFY 44996.88 1311476.65 NOT IDENTIFY 44996.88 131154.79 NOT IDENTIFY 44996.88 131154.79 NOT IDENTIFY 44996.88 131154.79 NOT IDENTIFY 44998.68 131154.59 NOT IDENTIFY 44998.68 131154.69 NOT IDENTIFY 4	Management Man	1916 1917 1916 1918 1918 700		
C-1.4 3097766 209 K ST NE 812 750 LEAD COPPER	C.1.4	1974 209		
C-1.4 3097767 211 K ST NE 159 750 LEAD COPPER 127 E E CURB OF 2N OF PARTY WALL 8" WE WALL COPPER 449990.16 1311466.54 C-1.4 3097768 213 K ST NE 814 750 LEAD COPPER NOT IDENTIFY 44986.88 1311479.66 C-1.4 3097770 217 K ST NE 147 750 COPPER OPPER NOT IDENTIFY 44986.88 131161.247 C-1.4 3097771 219 K ST NE 148 750 COPPER OPPER NOT IDENTIFY 44986.88 131151.247 C-1.4 3097772 221 K ST NE 149 750 COPPER COPPER NOT IDENTIFY 44986.88 131151.55.9 C-1.4 3097773 223 K ST NE 150 750 COPPER COPPER NOT IDENTIFY 44986.88 131155.12 C-1.4 3097774 225 K ST NE 150 750 COPPER COPPER NOT IDENTIFY 44986.88 131155.12 C-1.4 3097774 225 K ST NE 150 750 COPPER NOT IDENTIFY 44986.88 131155.12 C-1.4 3097774 225 K ST NE 150 750 COPPER NOT IDENTIFY 44986.88 131155.12 C-1.4 3097774 225 K ST NE 98 750 COPPER NOT IDENTIFY 44986.88 131155.12 C-1.4 3097775 227 K ST NE 99 750 COPPER COPPER NOT IDENTIFY 44986.88 131155.12 C-1.4 3097776 229 K ST NE 99 750 COPPER COPPER NOT IDENTIFY 44986.88 131156.65 COPPER NOT IDENTIF	C-1.4 309778 211 K ST NE 99 750 LEAD COPER 127 E CURB OF 3ND A K ST 25 S CURB 28 N OF PARTY WALL EW EWALL COPER 40990.68 1314466.64 C-1.4 309778 215 K ST NE 915 750 LEAD COPER	127 E CURB OF 300 A K ST 28 S S CURB 28 N OF PARTY WALL F WE WALL COPPER 149998.16 131146. 3097776 213 K ST NE 814 750 LEAD COPPER 149998.16 131146. 3097776 213 K ST NE 814 770 COPPER 149988.88 131146. 3097771 219 K ST NE 148 750 COPPER 149988.88 131146. 3097771 219 K ST NE 148 750 COPPER 149988.88 131146. 3097772 221 K ST NE 148 750 COPPER 149988.88 131146. 3097773 223 K ST NE 150 750 COPPER 149988.88 131146. 3097773 223 K ST NE 150 750 COPPER 149988.88 131146. 3097774 225 K ST NE 98 750 COPPER 149988.88 131146. 3097775 227 K ST NE 98 750 COPPER 149988.88 131146. 3097778 228 K ST NE 98 750 COPPER 149988.88 131146. 3097778 229 K ST NE 98 750 COPPER 149988.88 131146. 309778 229 K ST NE 98 750 COPPER 149988.88 131146. 309778 229 K ST NE 98 750 COPPER 149988.88 131146. 309778 229 K ST NE 98 750 COPPER 149988.88 131146. 309778 229 K ST NE 98 750 COPPER 149988.88 131146. 309778 229 K ST NE 98 750 COPPER 149988.88 131146. 309778 229 K ST NE 98 750 COPPER 149988.88 131146. 309778 229 K ST NE 98 750 COPPER 149988.88 131146. 309778 229 K ST NE 98 750 COPPER 149988.88 131146. 309778 229 K ST NE 98 750 COPPER 149988.88 131146. 309778 229 K ST NE 98 750 COPPER 149988.88 131146. 309778 229 K ST NE 98 750 COPPER 149988.88 131146. 309778 229 K ST NE 98 750 COPPER 149988.88 131146. 309778 229 K ST NE 98 750 COPPER 149988.88 131146. 309778 229 K ST NE 98 750 COPPER 149988.88 131146. 309778 229 K ST NE 98 750 COPPER 149988.88 131146. 309778 229 K ST NE 98 750 COPPER 149988.88 131146. 309778 229 K ST NE 98 750 COPPER 149988.88 131146. 309778 329 K ST NE 98 750 COPPER 149988.88 131146. 309778 329 K ST NE 98 750 COPPER 149988.88 131146. 309778 329 K ST NE 98 750 COPPER 149988.88 131146. 309778 329 K ST NE 98 750 COPPER 149988.88 131146. 309778 329 K ST NE 98 750 COPPER 149988.88 131146. 309778 329 K ST NE 98 750 COPPER 349988.8		
C-1.4 309776 213 K.STNE 814 750 LEAD COPER	C-1.4 309778 213	2-14 909776 213		
C-1.4 3097770 217 K ST NE 147 750 COPPER COPPER COPPER NOT IDENTIFY 44986.88 1311512.47 C-1.4 3097772 210 K ST NE 148 750 COPPER COPPER DOT IDENTIFY 44988.88 131152.59 C-1.4 3097773 223 K ST NE 150 750 COPPER COPPER NOT IDENTIFY 44986.88 1311551.52 C-1.4 3097774 225 K ST NE 150 750 COPPER COPPER NOT IDENTIFY 44986.88 1311551.52 C-1.4 3097775 227 K ST NE 97 750 LEAD COPPER NOT IDENTIFY 44986.88 1311551.52 C-1.4 3097775 227 K ST NE 98 750 COPPER COPPER NOT IDENTIFY 44986.88 1311551.52 C-1.4 3097776 229 K ST NE 99 750 COPPER COPPER NOT IDENTIFY 44986.88 131159.75 C-1.4 3097776 229 K ST NE 99 750 COPPER COPPER NOT IDENTIFY 44986.88 131159.77 C-1.4 3097776 229 K ST NE 99 750 COPPER COPPER NOT IDENTIFY 44986.88 131159.77 C-1.4 3097776 229 K ST NE 99 750 COPPER NOT IDENTIFY 44986.88 131159.77 C-1.4 3097776 229 K ST NE 99 750 COPPER NOT IDENTIFY 44986.88 131159.77 C-1.4 3097776 229 K ST NE 99 750 COPPER NOT IDENTIFY 44986.88 131159.77 C-1.4 3097776 231 K ST NE 100 750 LEAD COPPER NOT IDENTIFY 44986.88 131150.89 C-1.4 3097777 231 K ST NE 100 750 LEAD COPPER NOT IDENTIFY 44986.88 131150.89 C-1.4 3097777 231 K ST NE 100 750 LEAD COPPER NOT IDENTIFY 44986.88 131150.89 C-1.4 3097777 231 K ST NE 100 750 LEAD COPPER NOT IDENTIFY 44986.88 131150.89 C-1.4 3097777 231 K ST NE 100 750 LEAD COPPER NOT IDENTIFY 44986.88 131150.89 C-1.4 3097777 231 K ST NE 100 750 LEAD COPPER NOT IDENTIFY 44986.88 131150.89 C-1.4 3097777 231 K ST NE 100 750 LEAD COPPER NOT IDENTIFY 44986.88 131150.89 C-1.4 309777 231 K ST NE 100 750 LEAD COPPER NOT IDENTIFY 44986.88 131150.89 C-1.4 309777 231 K ST NE 100 750 LEAD COPPER NOT IDENTIFY 44986.88 131150.89 C-1.4 309777 100 750 LEAD COPPER NOT IDENTIFY 44986.88 131150.89 C-1.4 309777 100 750 LEAD COPPER NOT IDENTIFY 44986.88 131150.89 C-1.4 309777 100 750 LEAD COPPER NOT IDENTIFY 44986.88 131150.89 C-1.4 309777 100 750 LEAD COPPER NOT IDENTIFY 44986.88 131150.89 C-1.4 309777 100 750 LEAD COPPER NOT IDENTIFY	C-1.4 3097778 317	2-14 3097770 217		
C-1.4 3097771 219 K.STNE 148 750 COPPER COPPER COPPER 219WOFVALVE ON MAIN AT RD & KST 28 COPPER 449983.6 1311525.59 COPER 219WOFVALVE ON MAIN AT RD & KST 28 COPPER 449986.8 131155.59 COPPER 219WOFVALVE ON MAIN AT RD & KST 28 COPPER 449986.8 131155.59 COPPER COPPER 5 TO TIGHTIFY TO	C-1.4 399771 219	2-14 2097771 219		
C-1.4 3097773 223 K.STNE 150 750 COPPER COPPER NOTIDENTIFY 44986.88 1311555.12 C-1.4 3097774 225 K.STNE 97 750 LEAD COPPER NOTIDENTIFY 44986.88 131155.52 C-1.4 3097775 227 K.STNE 98 750 COPPER COPPER NOTIDENTIFY 44986.88 1311584.65 C-1.4 3097776 229 K.STNE 99 750 COPPER COPPER NOTIDENTIFY 44986.88 131159.77 C-1.4 3097776 231 K.STNE 100 750 LEAD COPPER NOTIDENTIFY 44986.88 1311597.77 C-1.4 3097777 231 K.STNE 100 750 LEAD COPPER NOTIDENTIFY 44986.8 131160.89	C-1.4 3097773 223 K ST NE 150 750 COPPER COPPER NOT IDENTIFY 449986.88 1311555.12 131155.51 1311	2.1.4 3097773 223 K.ST.NE 150 750 COPPER COPPER NOTIDENTFY 449986.88 1311555 2.1.4 3097776 227 K.ST.NE 97 730 LEAD COPPER NOTIDENTFY 449986.88 1311555 2.1.4 3097776 229 K.ST.NE 98 750 COPPER NOTIDENTFY 449986.88 1311567 2.1.4 3097776 229 K.ST.NE 99 750 COPPER COPPER NOTIDENTFY 449986.88 1311567 2.1.4 3097778 233 K.ST.NE 100 750 LEAD COPPER NOTIDENTFY 449986.88 1311567 2.1.4 3097778 233 K.ST.NE 101 750 LEAD COPPER NOTIDENTFY 449986.88 1311567 2.1.4 3097778 235 K.ST.NE 101 750 LEAD COPPER NOTIDENTFY 449986.88 1311567 2.1.4 3097779 235 K.ST.NE 102 750 COPPER COPPER NOTIDENTFY 449986.88 1311567 2.1.4 3097780 237 K.ST.NE 102 750 COPPER NOTIDENTFY 449986.88 1311667 2.1.4 3097781 239 K.ST.NE 94 750 COPPER NOTIDENTFY 449986.88 1311667 2.1.4 3097781 239 K.ST.NE 94 750 COPPER NOTIDENTFY 449986.88 1311667 2.1.4 3097782 241 K.ST.NE 95 750 COPPER NOTIDENTFY 449986.88 1311667 2.1.4 3097783 243 K.ST.NE 94 750 COPPER NOTIDENTFY 449986.88 1311667 2.1.4 3097783 243 K.ST.NE 96 750 COPPER NOTIDENTFY 449986.88 1311667 2.1.4 3097783 243 K.ST.NE 96 750 COPPER NOTIDENTFY 449986.88 1311667 2.1.4 3097783 243 K.ST.NE 96 750 COPPER NOTIDENTFY NOTIDENTFY 449986.88 1311667 2.1.4 3097783 243 K.ST.NE 96 750 COPPER NOTIDENTFY NOTIDENTFY 449986.88 1311667 2.1.4 3127925 301 K.ST.NE 96 750 COPPER NOTIDENTFY NOTID		
C-1.4 3097774 225 K.STNE 97 750 LEAD COPPER NOT IDENTIFY 449986.88 1331571.52 C-1.4 3097775 227 K.STNE 98 750 COPPER COPPER NOT IDENTIFY 449986.88 1331584.65 C-1.4 3097776 229 K.STNE 99 750 COPPER COPPER NOT IDENTIFY 449986.88 1331597.77 C-1.4 3097776 231 K.STNE 100 750 LEAD COPPER NOT IDENTIFY 449986.88 1331697.77 C-1.4 3097777 231 K.STNE 100 750 LEAD COPPER NOT IDENTIFY 449983.6 1311610.69	C-1.4 3097776 225 K ST NE 97 790 LEAD COPPER COPPER COPPER NOT IDENTIFY COPPER	2-1.4 3097774 225		
C-1.4 3097775 227 K.STNE 98 750 COPPER COPPER NOT IDENTIFY 44986.88 1311584.65 C-1.4 3097776 229 K.STNE 99 750 COPPER COPPER NOT IDENTIFY 44986.88 1311597.77 C-1.4 3097777 231 K.STNE 100 750 LEAD COPPER NOT IDENTIFY 44983.6 1311610.89	C-1.4 3097775 227 K ST NE 98 750 COPPER COPPER COPPER NOT IDENTIFY 44986.88 131184.65 C C-1.4 3097776 229 K ST NE 99 750 COPPER COPPER NOT IDENTIFY 44986.88 1311897.77 C C-1.4 3097778 231 K ST NE 100 750 LEAD COPPER NOT IDENTIFY 44986.88 1311897.77 C C-1.4 3097778 233 K ST NE 101 750 LEAD COPPER NOT IDENTIFY 44986.88 1311802.02 C C-1.4 3097779 235 K ST NE 102 750 COPPER COPPER NOT IDENTIFY 44986.88 1311802.02 C C-1.4 3097780 237 K ST NE 93 750 COPPER COPPER NOT IDENTIFY 44986.88 1311802.02 C C-1.4 3097781 239 K ST NE 94 750 COPPER COPPER NOT IDENTIFY 44986.88 1311802.02 C C-1.4 3097781 239 K ST NE 94 750 COPPER COPPER NOT IDENTIFY 44986.88 1311802.02 C C-1.4 3097782 241 K ST NE 95 750 COPPER NOT IDENTIFY A4986.88 1311802.02 C C-1.4 3097783 243 K ST NE 96 750 COPPER NOT IDENTIFY A4986.88 1311802.07 C C-1.4 3097783 243 K ST NE 96 750 COPPER NOT IDENTIFY A4986.88 1311802.07 C C-1.4 3097783 243 K ST NE 96 750 COPPER NOT IDENTIFY A4986.88 1311802.07 C C-1.4 3097783 243 K ST NE 96 750 COPPER COPPER NOT IDENTIFY A4986.88 1311802.07 C C-1.4 3097783 243 K ST NE 96 750 COPPER COPPER NOT IDENTIFY A4986.88 1311802.07 C C-1.4 3097783 243 K ST NE 96 750 COPPER COPPER NOT IDENTIFY A4986.88 1311802.07 C C-1.4 3097783 243 K ST NE 96 750 COPPER COPPER NOT IDENTIFY NOT IDENTIFY A4986.88 1311802.07 C C-1.4 309783 243 K ST NE 96 750 COPPER COPPER NOT IDENTIFY NOT IDENTIFY A4986.88 1311802.07 C C-1.4 309783 243 K ST NE 96 750 COPPER COPPER NOT IDENTIFY NOT ID	2-1.4 3097775 227 K ST NE 98 750 COPPER COPPER NOT IDENTIFY 449986.88 1311584 2-1.4 3097776 229 K ST NE 99 750 COPPER COPPER NOT IDENTIFY 449986.88 1311587 2-1.4 3097777 231 K ST NE 100 750 LEAD COPPER NOT IDENTIFY 449986.88 1311697 2-1.4 3097778 233 K ST NE 101 750 LEAD COPPER NOT IDENTIFY 449986.88 1311697 2-1.4 3097780 235 K ST NE 102 750 COPPER COPPER NOT IDENTIFY 449986.88 1311637 2-1.4 3097780 237 K ST NE 93 750 COPPER OPPER NOT IDENTIFY 449986.88 1311637 2-1.4 3097781 239 K ST NE 94 750 COPPER NOT IDENTIFY 449986.88 1311637 2-1.4 3097781 239 K ST NE 94 750 COPPER NOT IDENTIFY 449986.88 1311637 2-1.4 3097782 241 K ST NE 95 750 COPPER NOT IDENTIFY 449986.88 1311637 2-1.4 3097783 243 K ST NE 96 750 COPPER NOT IDENTIFY 449986.88 1311637 2-1.4 3127925 301 K ST NE 96 750 COPPER NOT IDENTIFY 449986.88 1311637 2-1.4 3127925 301 K ST NE 96 750 COPPER NOT IDENTIFY 449986.88 1311637 2-1.4 3127925 301 K ST NE 96 750 COPPER NOT IDENTIFY 449986.88 1311637 2-1.4 3127925 301 K ST NE 96 750 COPPER NOT IDENTIFY 449983.6 1311637 2-1.4 3127925 301 K ST NE 96 750 COPPER COPPER NOT IDENTIFY 449983.6 1311637 2-1.4 3127925 301 K ST NE 804 750 NOT IDENTIFY NOT IDENTIFY NOT IDENTIFY 449983.6 1311637 2-1.4 3127925 301 K ST NE 804 750 NOT IDENTIFY NOT IDENTIFY NOT IDENTIFY NOT IDENTIFY HE MATERIAL OF EXISTING WATER SERVICE LINE AND PROVIDE THE MATERIAL OF NEW WATER SERVICE LINE WATER COMPANY AND ADDRESS OF SC COPPER NOT IDENTIFY NO		
C-1.4 3097777 231 K.STNE 100 750 LEAD COPPER NOTIDENTIFY 449983.6 1311610.89	C-1.4 309777 231 K ST NE 10 750 LEAD COPPER	2-1.4 3097777 231 K ST NE 100 750 LEAD COPPER		
	C-1.4 3097778 233 K ST NE 101 750 LEAD COPPER COPPER NOT IDENTIFY 44998.6.8 1311624.02 C-1.4 3097780 235 K ST NE 102 750 COPPER COPPER COPPER NOT IDENTIFY 449996.88 1311637.14 C-1.4 3097781 239 K ST NE 94 750 COPPER COPPER NOT IDENTIFY 449996.88 1311650.26 C-1.4 3097782 241 K ST NE 95 750 COPPER COPPER NOT IDENTIFY 449996.88 131166.67 C-1.4 3097783 243 K ST NE 95 750 COPPER COPPER NOT IDENTIFY 449986.88 131168.07 C-1.4 3127925 301 K ST NE 95 750 COPPER COPPER NOT IDENTIFY 449983.6 131162.07 C-1.4 3127925 301 K ST NE 95 750 COPPER COPPER NOT IDENTIFY 449983.6 131162.76 C-1.4 3127926 303 K ST NE 80 750 COPPER COPPER NOT IDENTIFY 449983.6 131162.74 C-1.4 3127926 303 K ST NE 80 750 COPPER COPPER NOT IDENTIFY NOT IDENTIFY A48°C FVALVE AT SRD & K ST ST ST SO F S C COPPER 449983.6 131162.74 C-1.4 3127926 303 K ST NE 80 750 COPPER COPPER NOT IDENTIFY NOT IDENTIFY A48°C FVALVE AT SRD & K ST ST ST SO F S C COPPER A49983.6 131162.74 C-1.4 3127926 303 K ST NE 80 750 NOT IDENTIFY NOT IDENTIFY NOT IDENTIFY A48°C FVALVE AT SRD & K ST	2-1.4 3097778 233 K ST NE 101 750 LEAD COPPER		
	C-1.4 3097780 237 K ST NE 93 750 COPPER COPPER S9W OF VALVE AT 3RD & K ST NE 94 750 COPPER COPPER NOT IDENTIFY 44998.88 1311650.26 C-1.4 3097781 239 K ST NE 95 750 COPPER COPPER NOT IDENTIFY 44998.88 1311650.27 C-1.4 3097783 243 K ST NE 96 750 COPPER COPPER NOT IDENTIFY 44993.5 1311702.76 C-1.4 3127925 301 K ST NE 96 750 COPPER COPPER NOT IDENTIFY 44993.5 1311702.76 C-1.4 3127926 303 K ST NE 80 750 NOT IDENTIFY 44993.6 1311827.43 CONTRACTOR TO VERIFY THE MATERIAL OF EXISTING WATER SERVICE LINE AND PROVIDE THE MATERIAL OF NEW WATER SERVICE LINE AND PROVIDE THE MATERIAL OF NEW WATER SERVICE LINE Water Service Table	2-1.4 3097780 237 K ST NE		
	C-1.4 3097781 239 K ST NE 94 750 COPPER COPPER 89'W OF VALVE AT 3RD & K ST SZ 20'S OF S C 15' FROM N BLDG WALL 7W OF E LL COPPER 44998.88 1311666.67 C-1.4 3097782 241 K ST NE 95 750 COPPER COPPER COPPER NOT IDENTIFY 449983.6 1311682.07 C-1.4 3127928 301 K ST NE 95 750 COPPER COPPER COPPER COPPER A89'W OF VALVE AT 3RD & K ST 15'S OF S C COPPER 449983.6 1311762.76 C-1.4 3127928 303 K ST NE 80 750 NOT IDENTIFY NOT IDENTIFY NOT IDENTIFY 449983.6 1311827.43 C-1.4 3127928 303 K ST NE 804 750 NOT IDENTIFY NOT IDENTIFY NOT IDENTIFY AND IDENTIFY WATER SERVICE LINE AND PROVIDE THE MATERIAL OF EXISTING WATER SERVICE LINE AND PROVIDE THE MATERIAL OF NEW WATER SERVICE LINE Water Service Table	2-1.4 3097781 239 K ST NE 94 750 COPPER COPPER 89W OF VALVE AT 3RD & K STS 20'S OF S C 15' FROM N BLDG WALL TW OF E LL COPPER 449986.88 1311666 2-1.4 3097782 241 K ST NE 95 750 COPPER COPPER 1311683 2-1.4 3097783 243 K ST NE 96 750 COPPER COPPER 1 NOT IDENTIFY 449983.6 1311682 2-1.4 3127925 301 K ST NE 52 750 COPPER COPPER 449983.6 1311807 2-1.4 3127926 303 K ST NE 804 750 NOT IDENTIFY NOT IDENTIFY NOT IDENTIFY 149983.6 1311807 2-1.4 3127926 303 K ST NE 804 750 NOT IDENTIFY NOT IDENTIFY NOT IDENTIFY 149983.6 1311807 2-1.4 3127926 303 K ST NE 804 750 NOT IDENTIFY NOT IDENTIFY NOT IDENTIFY 149983.6 1311807 2-1.4 3127926 303 K ST NE 804 750 NOT IDENTIFY NOT IDENTIFY NOT IDENTIFY NOT IDENTIFY 149983.6 1311807 2-1.4 3127926 303 K ST NE 804 750 NOT IDENTIFY NOT IDENTIFY NOT IDENTIFY NOT IDENTIFY 149983.6 1311807 2-1.4 3127926 303 K ST NE 804 750 NOT IDENTIFY NOT IDENTIFY NOT IDENTIFY 149983.6 1311807 2-1.4 3127926 303 K ST NE 804 750 NOT IDENTIFY NOT IDENTIFY NOT IDENTIFY NOT IDENTIFY 149983.6 1311807 2-1.4 3127926 303 K ST NE 804 750 NOT IDENTIFY NOT IDENTIFY NOT IDENTIFY 149983.6 1311807 2-1.4 3127926 303 K ST NE 804 750 NOT IDENTIFY NOT IDENTIFY NOT IDENTIFY NOT IDENTIFY 149983.6 1311807 2-1.4 3127926 303 K ST NE 804 750 NOT IDENTIFY NO		
	C-1.4 3097782 241 K ST NE 95 750 COPPER COPPER COPPER NOT IDENTIFY 44998.8 1311683.07 C-1.4 3097783 243 K ST NE 96 750 COPPER COPPER NOT IDENTIFY 449983.6 1311702.76 MOTIGENTIFY 449983.6 MOTIGEN	2-1.4 3097782 241 K ST NE 95 750 COPPER COPPER		
C-1.4 3097782 241 K.STNE 95 750 COPPER COPPER NOT IDENTIFY 449986.88 1311683.07	C-1.4 3127925 301 K ST NE 52 750 COPPER COPPER 49°E OF VALVE AT 3RD & K ST S15°S OF S C COPPER 449°B3.6 1311807.74 C-1.4 3127928 303 K ST NE 804 750 NOT IDENTIFY	2-1.4 3127925 301 K ST NE 52 750 COPPER COPPER 449983.6 1311807 2-1.4 3127926 303 K ST NE 804 750 NOT IDENTIFY NOT IDENTIF		
	C-1.4 3127926 303 K ST NE 804 750 NOT IDENTIFY NOT IDENTIFY NOT IDENTIFY NOT IDENTIFY 449983.6 1311827.43 CONTRACTOR TO VERIFY THE MATERIAL OF EXISTING WATER SERVICE LINE AND PROVIDE THE MATERIAL OF NEW WATER SERVICE LINE Water Service Table	2-1.4 3127926 303 K ST NE 804 750 NOT IDENTIFY NOT IDENTI		
C-1.4 3127926 303 K.ST.NE 804 750 NOT IDENTIFY NOT IDENTIFY NOT IDENTIFY A49883.6 1311827.43	Water Service Table	Water Service To		
ONTRACTOR TO VERIFY THE MATERIAL OF EXISTING WATER SERVICE LINE AND PROVIDE THE MATERIAL OF NEW WATER SERVICE LINE Water Service Table				
PRF-FINAL SLIRMITTAL		REVISION BLOCK JOB NAME: SDWMR 16B		
PRE-FINAL SUBMITTAL REVISION BLOCK I DR NAME: SDWAMP 16B WATER MAIN BERNACHENT	DEVISION BLOCK	WATER & SEWER AUTHORITY NO. DESCRIPTION DATE UNDER A D. MILE DESCRIPTION DATE UNDER A D. MILE DESCRIPTION DATE		
DISTRICT OF COLUMBIA WATER & SEWER AUTHORITY DESCRIPTION DESCRIPTION DATE JOB NAME: SDWMR 16B WATER MAIN REPLACEMENT WATER SERVICE DATA (4.0.5.2)	DISTRICT OF COLUMBIA WATER & SEWER AUTHORITY NO. DESCRIPTION DATE JOB NAME: SDWMR 16B WATER MAIN REPLACEMENT MATER SEWER AUTHORITY WATER SERVER AUTHORITY	DT FOR A TECHNICAL SERVICES		(. 0. 0)
DISTRICT OF COLUMBIA WATER & SEWER AUTHORITY DEPARTMENT OF ENDIRERING D	DISTRICT OF COLUMBIA WATER & SEWER AUTHORITY NO. DESCRIPTION DATE DEPARTMENT OF ENGINEERING ATTERNATION SERVICE. DEPARTMENT	CONSTRUCTION WATER & SEWER DESIGN 180010		PARKER
DISTRICT OF COLUMBIA WATER & SEWER AUTHORITY DEPARTMENT OF ENGINEERING & TECHNICAL SERVICES DISTRICT OF COLUMBIA WATER & SEWER AUTHORITY DEPARTMENT OF ENGINEERING & TECHNICAL SERVICES WATER MAIN REPLACEMENT WATER SERVICE DATA (1 OF 3) CONSTRUCTION ON-HOUSE 180010 CONSTRUCTION ON-HOUSE 180010 CONSTRUCTION ON-HOUSE 180010	DISTRICT OF COLUMBIA WATER & SEWER AUTHORITY DEPARTMENT OF ENGINEERING 8 TECHNICAL SERVICES DISTRICT OF COLUMBIA WATER & SEWER AUTHORITY DEPARTMENT OF ENGINEERING 8 TECHNICAL SERVICES WATER MAIN REPLACEMENT WATER SERVICE DATA (1 OF 3) CONSTRUCTION THOUSE 1 180010 CIVIL	Apr-22 water is life* 5000 OVERLOOK AVENUE, SW WASHINGTON D.C. 20032	DRAWN	

